

Lineman driven. Field proven.®





Phone: 828-323-8914 www.utilitysolutionsinc.com

Utility Solutions was founded in 1990. We design and manufacture hot line tools and products for the electrical power industry.

We are *Lineman driven*. Our products are *Field proven*.

- We manufacture tools and products that linemen WANT to use.
- Our product line focuses on safety, reliability and ease of use.
- Each product is designed and built to exceed industry standards and have a long and useful life.
- · All products are Made in the USA.
- We are innovators in load break technology, fiberglass construction, materials selection and machining.
- Many products in this catalog were invented by linemen.
- We have the experience, resources and desire to bring new products to market quickly and efficiently.



Phone (828)323-8914 Fax (828)323-8410

Email sales@utilitysolutionsinc.com
Web www.utilitysolutionsinc.com
101 33rd Street Drive SE · Hickory, NC 28602



UTILITY SOLUTIONS PRODUCT CATALOG

Loa	d Break Tools	
	LOAD-RANGER® XLT Load Break Tool	6
	BREAK-SAFE® Load Break & Pick-up Tool	8
	BREAK-SAFE® 600 Load Break & Pick-up Tool	10
	Fuse-Safe	12
Ove	rhead Distribution	
•••	Jack Jumper™ Cutout Bypass Tool	14
	Grab-It™ Cutout Fuse Tube Remover	16
	Jumper Hook	17
	Jumper-Aid™	18
	Jumper-T Parking Stand	19
	Varmint Shield	20 21
	Conductor Cleaning Brush Tail Tamer™ - Temporary Conductor Clamp	22
	Conductor Lift Snatch Block	24
	BLUE STRIPE® Heavy Duty Ice Roller	25
	Ice Breaker - Spline End Attachment	25
	Ice Wacker - Polymeric Ice Removal Tool	25
	Expendable Fuse Tube Caps	26
Und	erground Distribution	
	Universal URD Wrench	28
	Pad Mount Multi-Tool	29
	Padmount Hex Adapter Set	30
	Strip-N-Coil	31
	BLUE STRIPE® Cable Hook Stick	32
	BLUE STRIPE® Switch Hook Stick	33
Fibe	erglass Hot Sticks	
	BLUE STRIPE® Telescopic Hot Sticks	36
	BLUE STRIPE® Measuring Sticks	38
	BLUE STRIPE® Take-Apart Hot Sticks	39
	BLUE STRIPE® Heavy Duty Telescopic Sticks BLUE STRIPE® Heavy Duty Substation Sticks	40 41
	BLUE STRIPE Shotgun Sticks	42
	BLUE STRIPE® Universal Straight Sticks	44
	BLUE STRIPE® Switch Head Straight Sticks	45
	BLUE STRIPE® Disconnect Head Straight Sticks	45
	BLUE STRIPE® Discharge Hook	46
	BLUE STRIPE® Rescue Hook	47
	BLUE STRIPE® Telescopic Range Pole	48
	BLUE STRIPE® Telescopic Stick Stopper Bucket Stick Storage Case	49 50
	Protective Bags for Fiberglass Sticks	50
	Boom Holster	51
	Hot Stick Accessories	52
	BLUE STRIPE® Cloth	54
	BLUE STRIPE® Wipes	54
	BLUE STRIPE® Hot Stick Wax	55
	BLUE STRIPE® General Purpose Cleaner	55

Metering Products Meter Grabber Electric Meter Jumper Leads	58 59
Safety & Training Load-Trainer II Transformer Simulato Grounds Tester Tool Demonstration Trailers	or 62 64 65
Rubber Goods Insulated Rubber Blankets Blanket Clamp Klondike Clamp Blanket Mate Heavy Duty Blanket Ho Jumper Hook Jumper-Aid™ Bucket Mate Polymeric Hook	68 69 70 older 71 72 73 74
Appendix Factory Certified Repair Service LOAD-RANGER® XLT Parts Guide BLUE STRIPE® Telescopic Hot Stick Shotgun Sticks Parts Guide Sales Representative Directory	76 77 s Parts Guide 80 90 91



Standard Terms and Conditions



Phone (828)323-8914 Fax (828)323-8410

Email sales@utilitysolutionsinc.com
Web www.utilitysolutionsinc.com
101 33rd Street Drive SE · Hickory, NC 28602



95

Load Break Tools





Fuse-Safe 12

LOAD-RANGER® XLT Load Break Tool



LIGHT & BALANCED

The LOAD-RANGER® XLT Load Break Tool is specifically engineered to be light and maneuverable. The XLT-1 weighs under 5 pounds and is approximately 1 lb 3 oz lighter than the competition. The arm attachment, counter mechanism and other key components are centrally located so the weight of the tool is aligned with the hot stick attachment giving the user maximum control.

SAFE & RELIABLE

The XLT product line has higher metal-to-metal clearance when fully extended, compared to the competition. This can reduce flash-over potential. The aluminum and fiberglass components are machined to very high tolerances and are designed for long life.

EASY RESET

The XLT line is designed to be user friendly and simple to operate. The side reset button is easier than a plunger style and allows a lineman to keep their gloves on, eliminating pinched fingers.

LOW PROFILE

The low profile head enables our tool to reach switches that have animal guards installed. Our built-in counter is located in the body rather than the head allowing a smaller profile tool that is better balanced.

COMPARISON	LOAD-RANGER® USLR-XLT -1	COMPETITION	LOAD-RANGER® USLR-XLT -2	COMPETITION
MAXIMUM VOLTAGE	27 kV	27 kV	27 kV - 38 kV	27 kV - 38 kV
MAXIMUM AMPERAGE	900 AMP	900 AMP	900 AMP	900 AMP
WEIGHT	4 lb 3 oz	5 lb 6 oz	4 lb 12 oz	6 lb
COUNTER AVAILABLE	<u>OPTIONAL</u>	MANDATORY	<u>OPTIONAL</u>	MANDATORY
METAL TO METAL CLEARANCE DURING STROKE (FLASH-OVER RESISTANCE)	8.2" EST	7.1" EST	12.2" EST	10" EST
RESET FUNCTION	UNIQUE SIDE LOCATION NO PINCH DESIGN	TOP LOCATION	UNIQUE SIDE LOCATION NO PINCH DESIGN	TOP LOCATION

OPTIONS
The XLT line is offered with numerous options including a Pad Mount version, hard case, soft case, extended insulated hood and an economical noncounter version.





add "H" for Hard Case



add "S" for Soft Case



add "E" for Extended Hood



add "NC" for No Counter

The Pad Mount option "P" uses a uniquely designed operating arm that creates a lower profile to provide maximum clearance for the tight confines in pad gear. This option also comes standard with an extended insulated hood.

HOW TO ORDER

ITEM NUMBER	DESCRIPTION
USLR-XLT-1	UP TO 27 kV RATED, 900 AMP WITH COUNTER
USLR-XLT-2	27 kV - 38 kV RATED, 900 AMP WITH COUNTER
-S	OPTIONAL SOFTCASE
-н	OPTIONAL HARDCASE
-E	OPTIONAL EXTENDED HOOD
-NC	OPTIONAL NO COUNTER
-P	PADMOUNT ARM & EXTENDED HOOD

USLR-XLT-1-P

BREAK-SAFE® Load Break & Pick-up Tool

The BREAK-SAFE® is a jumper clamp that functions like a portable switch. It is designed to operate on overhead distribution lines in conjunction with a mechanical jumper.

The BREAK-SAFE® has three operating functions:

- LOAD BREAK
- LOAD PICK-UP
- CONTINUOUS CURRENT DUTY

The BREAK-SAFE® is available in four models with either a Floating Head or a Duckbill Head:

- · 15 kV / 300 amp
- 27 kV / 300 amp
- · 38 kV / 300 amp
- 46 kV / 200 amp

In order to keep personnel at a safe distance, the BREAK-SAFE® is operated with an insulated fiberglass hot stick.

The Yellow Safety Lock helps prevent the tool from an unintended load break or pick-up operation.









MODEL	OPERATIONAL VOLTAGE	RATING*	WEIGHT	CLOSED LENGTH	OPEN LENGTH
USBS-15-1-PS	15 kV	300 AMP	7 lb 3 oz	24"	28"
USBS-15-2-PS	15 kV	300 AMP	6 lb 7 oz	28"	32"
USBS-27-1-PS	27 kV	300 AMP	7 lb 10 oz	28"	33.5"
USBS-27-2-PS	27 kV	300 AMP	7 lb	32"	37.5"
USBS-38-1-PS	38 kV	300 AMP	8 lb 6 oz	33"	41"
USBS-38-2-PS	38 kV	300 AMP	7 lb 12 oz	37"	45"
USBS-46-1-PS	46 kV	200 AMP	10 lb 3 oz	42.5"	53.5"
USBS-46-2-PS	46 kV	200 AMP	9 lb 9 oz	46.5"	57.5"
CONDUCTOR SIZE	#6 COPPER MIN. up to 954 ACSR (1.1" dia.) MAX.				
DIAMETER	2.5" dia.				

^{*} LOAD BREAK, LOAD PICKUP AND CONTINUOUS CURRENTY DUTY PATENT NO. 6,078,008 Other Patents Pending

ITEM NUMBER	DESCRIPTION
USBS-15-1-PS	15 kV - 300 AMPS WITH FLOATING HEAD
USBS-15-2-PS	15 kV - 300 AMPS WITH DUCKBILL HEAD
USBS-27-1-PS	27 kV - 300 AMPS WITH FLOATING HEAD
USBS-27-2-PS	27 kV - 300 AMPS WITH DUCKBILL HEAD
USBS-38-1-PS	38 kV - 300 AMPS WITH FLOATING HEAD
USBS-38-2-PS	38 kV - 300 AMPS WITH DUCKBILL HEAD
USBS-46-1-PS	46 kV - 200 AMPS WITH FLOATING HEAD
USBS-46-2-PS	46 kV - 200 AMPS WITH DUCKBILL HEAD
-S	ADD OPTIONAL SOFT CASE
-н	ADD OPTIONAL HARD CASE



Hard Case



Soft Case

BREAK-SAFE® 600 Load Break & Pick-up Tool

INDUSTRY FIRST

Introducing the industry's first portable switch fully rated from 7.2 kV to 27 kV at 600 amp for all three tool functions:

- LOAD BREAK
- LOAD PICK-UP
- CONTINUOUS CURRENT DUTY

SAFETY

The USBS-600 is designed with a patent pending internal safety lock. If the tool is not reset the tool will not open. An external, manual locking pin keeps the tool either locked open or closed, until the operator is ready.

This tool features durable electrical grade fiberglass housings and a glove friendly design.

FEATURES

Some of the unique patent pending features include an extra large clamp capable of handling all wire sizes up to nearly 2" diameter. Dual conductor bars allow the use of two mechanical jumper clamps which is needed to go above the typical 300 amp rating of mechanical jumpers.

- Portable Switch
- 7.2 kV 27 kV Range
- 600 amp
- Safe & Durable





Extra Large Clamp

	USBS-600-1
OPERATIONAL VOLTAGE	7.2 - 27 kV
LOAD BREAK RATING	
LOAD PICK-UP RATING	600 AMP
CONTINUOUS CURRENT RATING	
CONDUCTOR SIZE	All sizes up to 2" dia.
WEIGHT	10 lb 13 oz
DIAMETER	approx. 3.5" dia.
CLOSED LENGTH	33"
OPEN LENGTH	40.5"



Dual Conductor Bars

ITEM NUMBER	DESCRIPTION
USBS-600-1	BREAK-SAFE® 600 AMP WITH FLOATING HEAD
-S	ADD OPTIONAL SOFT CASE



Optional Soft Case





The Fuse-Safe is a portable current-limiting fuse and fault protection tool. It offers better protection than temporary cutouts, and is easier to install. The Fuse-Safe can also add fault protection to our BREAK-SAFE® Load Break & Pick-up Tools.

The Fuse-Safe uses full-range current-limiting fuses from Thomas & Betts. Their fuses offer superior protection without out-gassing or expelling hot

•

molten byproducts associated with traditional cutout fuses. Faults can generate damaging effects to both equipment and personnel. Using our temporary Fuse-Safe adds protection to any hot line work area.

The Fuse-Safe consists of an upper duckbill attachment and a lower conductor bar (available in 5/8" or 3/8" diameter). Both ends easily attach to any current limiting fuse using a 1/8" Allen wrench (provided).



/ current limiting

- · Add protection when servicing a fault
- Add protection to our BREAK-SAFE® Tool
- Lower risk of fire & loud noises
- · Lighter, quieter, safer than temporary cutouts

Available as a single unit with or without a fuse or as a complete 3-phase kit. Visit our website for a complete list of options.

ITEM NUMBER	DESCRIPTION
USFS-001	FUSE-SAFE 5/8" CONDUCTOR BAR WITHOUT CURRENT LIMITING FUSE
USFS-002	FUSE-SAFE 5/8" CONDUCTOR BAR WITH FUSE INCLUDED
USFS-003	FUSE-SAFE 3/8" CONDUCTOR BAR WITHOUT CURRENT LIMITING FUSE
USFS-004	FUSE-SAFE 3/8" CONDUCTOR BAR WITH FUSE INCLUDED

Overhead Distribution

8	Jack Jumper™ Cutout Bypass Tool	14
- Chi	Grab-It™ Cutout Fuse Tube Remover	16
ر	Jumper Hook	17
	Jumper-Aid™	18
	Jumper-T Parking Stand	19
	Varmint Shield	20
of the	Conductor Cleaning Brush	21
2	Tail Tamer™ - Temporary Conductor	22
§	Conductor Lift Snatch Block	24
A STATE OF THE STA	Ice Removal Products	25
	Expendable Fuse Tube Caps	26

Jack Jumper™ Cutout Bypass Tool



The patented Jack Jumper™ Cutout Bypass Tool permits a safe and quick method to temporarily bypass an overhead cutout without the tedious use of bulky jumper cables. The tool is indispensable for fuse coordination tasks and permits easy bypass of an underground dip. The Jack Jumper™ Cutout Bypass Tool saves time and money, eliminates risk of service interruption and prevents accidental cross phasing.

All Jack Jumper $^{\rm TM}$ Cutout Bypass Tools are rated at 100 AMP. Installation and removal is done with a shotgun stick.





Soft Case

Safe And Simple Bypass Tool



ITEM NUMBER	DESCRIPTION	WEIGHT
USJJ-001-S	15 kV Cutout Bypass Tool	12 oz
USJJ-002-S	27 kV Cutout Bypass Tool	15 oz
USJJ-003-S	15 kV Chance® Load Break Cutout Bypass Tool	15 oz
USJJ-004-S	15 kV ABB Load Break Cutout Bypass Tool	15 oz
USJJ-005-S	38 kV Cutout Bypass Tool AND S&C SMD-20 15 kV Power Fuse Bypass Tool	1 lb 3 oz
USJJ-006-S	S&C SMD-20 27 kV Power Fuse Bypass Tool	1 lb 4 oz
USJJ-007-S	S&C SMD-20 38 kV Power Fuse Bypass Tool	1 lb 14 oz
USJJ-008-S	27 kV Chance® Load Break Cutout Bypass Tool	1 lb 2 oz
USJJ-009-S	27 kV ABB Load Break Cutout Bypass Tool	1 lb 2 oz

Grab-It™ Cutout Fuse Tube Remover

The patented Grab-It™ offers a safe and simple method to remove and install overhead fuse barrels. It is a spline end attachment that allows total control of a fuse barrel, even in high winds. Work smarter and prevent accidental drops with the Grab-It™.

The Grab-It™ easily attaches to any cutout. Simply sweep behind the fuse barrel, push up to engage the patented forks, then lift and remove. It works on any size hot stick, from the ground or in a bucket.



GRAB-IT-1

The Grab-It™ is machined from aircraft grade aluminum to provide years of trouble free operation. The Grab-It™ has no moving parts, no springs and no plastic parts to break.



Sweep Behind Barrel



Engage Patented Forks




	GRAB-IT-1	GRAB-IT-2	GRAB-IT-3
FUSE TUBES	100 AMP	100 & 200 AMP	SMU-20
DIMENSIONS	4.5" x 4.5" x 4"	4.5" x 4.5" x 4"	6" x 4.5" x 4"
WEIGHT	11 oz	11 oz	15 oz

ITEM NUMBER	DESCRIPTION
GRAB-IT-1	100 AMP CUTOUT FUSE TUBE REMOVER
GRAB-IT-2	100 & 200 AMP CUTOUT FUSE TUBE REMOVER
GRAB-IT-3	SMU-20 CUTOUT FUSE TUBE REMOVER
-F	OPTIONAL HI VISIBILITY COATING



optional Hi Visibility

Jumper Hook



Product Dimensions: 11" x 4.5" x .5"

Product Weight: 6 oz

The Jumper Hook is designed to eliminate jumper clamp sag and prevent potential cross-phasing without the use of tape, bungee cords or rope. The Jumper Hook also minimizes swaying in windy conditions.

The Jumper Hook fits over any class 2 or 3 line hose and exhibits a flash-over resistance of more than 50 kV. Multiple hooks safely cradle long jumpers in order to maintain positive control.

The Jumper Hook installs easily with a gloved hand or shotgun stick and is made of a high visibility polymer material that can handle the rigors of daily use even in cold temperatures.



ITEM NUMBER	DESCRIPTION
USJH-001	JUMPER HOOK (6 per pack)

Jumper-Aid™

Product Dimensions: 14" x 10" x 1"

Product Weight: 1 lb 3 oz

The patented Jumper-Aid™ supports a temporary mechanical jumper during construction or maintenance. The unique pivoting design allows each arm to rotate 360 degrees to automatically lock in place without rope, tape or wires.

The Jumper-Aid™ can support a jumper from one phase/voltage while hanging from a conductor of a different voltage/phase. It supports a mechanical jumper wrapped in an insulating rubber blanket and fits over line hose.





The Jumper-Aid™ also fits over cross arms to create a temporary hanger that holds up to 100 lbs.

- · Eliminates Tape or Rope
- Supports Jumpers from Different Voltage/ Phases
- · Hangs Over Cross Arms
- Prevents Jumper Sag

ITEM NUMBER	DESCRIPTION
USJH-002	JUMPER-AID™ BLANKET & JUMPER HOLDER



Jumper-T Parking Stand

Safely Extend and Park Jumpers

Product Dimensions: 26.5" x 12"

Product Weight: 3 lb

The Jumper-T is an insulated parking stand for temporary mechanical jumpers. It is made up of a 15" foam filled fiberglass pole, aluminum parking stand and duckbill clamp.

The Jumper-T Parking Stand can combine two shorter jumpers to create extra reach when needed and is a useful accessory when used with our BREAK-SAFE® tool. Simply move the jumper from the tools parking stand and secure it onto a Jumper-T Parking Stand to create an approved visible gap.



The USJT-001 has a straight aluminum parking stand

approximately 11 1/4" long and 5/8" in diameter. The USJT-002 uses a bent parking stand that is 3/4" in diameter. This allows jumpers to be clamped in both the horizontal and vertical plane. Attaching jumpers on the vertical portion of the parking stand minimizes sag and reduces the potential for cross-phasing.

The Jumper-T Parking Stand is rated for 300 Amperes Continuous Current. The duckbill clamp fits #6 copper up to 1033 MCM. All BLUE STRIPE® Fiberglass Sticks are manufactured to meet industry standards including OSHA, ASTM and IEC as applicable.

HOW TO ORDER

ITEM NUMBER	DESCRIPTION
USJT-001	JUMPER-T 5/8" DIA. STRAIGHT JUMPER BAR
USJT-002	JUMPER-T ¾" DIA. BENT JUMPER BAR

Custom sizes available - Call your Sales Representative for details.

Duckbill top clamp

Varmint Shield

Product Dimensions:

16" / 20" diameter x .5 " thickness Product Weight: 14 oz / 1 lb 5 oz

Color: Gray or Red

The Varmint Shield is a round animal guard that installs with a hotstick. It is made from a UV stabilized and flame retardant (UL 94 V-0) polymer that can handle years of extreme weather and will not become brittle in freezing temperatures. The molded indicator




markings allow a lineman to easily trim the inner tabs for a secure fit on any size insulator or bushing from 1.75" to 6".

The Varmint Shield prevents an energized connection around a bushing or insulator by forcing critters to go around a 16" or 20" guard. It works for all distribution systems and can address high voltage bushings and adjacent arrestor bushings.

RUS Approved





Installs with a Shotgun Stick

ITEM NUMBER	DESCRIPTION
USVS-001	16" VARMINT SHIELD - GRAY
USVS-002	16" VARMINT SHIELD - RED
USVS-003	20" VARMINT SHIELD - GRAY
USVS-004	20" VARMINT SHIELD - RED



Conductor Cleaning Brush



Stick Operable Brush

The Conductor Cleaning Brush is a spring loaded shotgun attachment that offers an easier and more effective cleaning action than a simple hand held brush.

Whether by hand or when attached to an insulated shotgun stick the Conductor Cleaning Brush does most of the work by itself. The "V" throat opening on one end easily pushes over a conductor while stainless steel tension springs assure aggressive brushing action. The hook end of the shotgun stick remains engaged to allow the operator 360 degrees of brushing action on a conductor.

The Conductor Cleaning Brush is machined from a tough weather resistant polymer and includes all stainless steel hardware. Brush set replacement requires only a Phillips screwdriver.

ITEM NUMBER	IBER CONDUCTOR SIZE WEIGHT REPLA		REPLACEMENT BRUSH
USCC-004	3" - 11"	1 lb 3 oz	USCC-005
USCC-006	3/4"-3"	15 oz	USCC-007





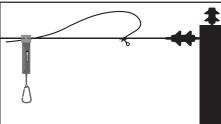
ITEM NUMBER	DESCRIPTION
USCC-004	3"-11" CONDUCTOR CLEANING BRUSH (includes USCC-005)
USCC-006	3/4"-3" CONDUCTOR CLEANING BRUSH (includes USCC-007)
USCC-005	REPLACEMENT BRUSH SET FOR USCC-004
USCC-007	REPLACEMENT BRUSH SET FOR USCC-006

Tail Tamer™ - Temporary Conductor Clamp

The Tail Tamer™ (patent pending) is a revolutionary lineman invention that safely controls conductors during construction and maintenance. It is a temporary, multipurpose hot line clamp for stringing, cutting and connecting overhead conductors.

Lineman can get more done while creating a safer work area with the Tail Tamer™.





1. Safely hold back tail ends of conductors when stringing new wire. Current method is usually tape.





2. Safely cut slack conductors (up to 200 lbs. of tension between Clamp & Carabiner) while maintaining positive control of loose ends.






- 3. The Double Sided Clamp holds two conductors simultaneously. Easily attach parallel grove and crimp connectors.
- 4. Functions as a **Temporary Parallel Groove Connector** rated at 300 Amps.

Features

- · Double Sided Clamp
- Holds TWO Wires Simultaneously (#6 Copper up to 954 ACSR or 1.1" dia)
- Quick Release Clamp and Easy Grip Barrel
- · Rated at 300 Amps
- Rated up to 200 lbs between Clamp & Carabiner (w/ 5 times safety factor)
- High Strength Tether and Carabiner Connects to Each Other, Buckets, Belts and more
- · Works as a single unit or in pairs
- Only 1.5 lbs
- Patent Pending



Conductor Lift Snatch Block

The Conductor Lift Snatch Block is a compact, heavyduty pulley specifically designed for construction, repairs and maintenance on overhead conductors.



Unlike imported cast blocks, the Conductor Lift Snatch Block is USA made and machined from solid aluminum. The compact design offers a 1500 pound m a x i m u ml working load yet weighs only 3 lbs.

The unique spring loaded gate allows a conductor to snap in easily without latches,

locks or pins like most other blocks. The gate keeps the conductor captured until operated by a lineman and makes using the pulley easier and safer than conventional blocks.

Features

- 5 Year Warranty
- · 1500 lb. Maximum Working Load
- Up to 1500 MCM, 1033.5 ACSR, 1.25" dia Conductor
- · 1 Piece Machined Aluminum Frame
- · Spring Loaded Gate, stick operable
- 2.5" Machined Aluminum Sheave
- · Bronze, Oil Embedded Bearing
- 1.25" Zinc-Plated Steel Lifting Eye
- 10.5" Total Height
- · Only 3 lbs

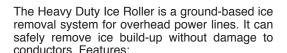
HOW TO ORDER

USCL-001 CONDUCTOR LIFT SNATCH BLOCK





BLUE STRIPE® Heavy Duty Ice Roller



- Machined aluminium roller head fits ice coated conductors up to 1¾" diameter
- · Swivel pull ring
- 1¼" foam filled fiberglass section

All BLUE STRIPE® Fiberglass Sticks are manufactured to meet industry standards including OSHA, ASTM and IEC as applicable.



Ice Roller Head



Pull Ring

Ice Breaker - Spline End Attachment



The patented Ice Breaker offers a safe, non-impact method of ice removal. Features:

- Solid aluminum roller
- Attaches to any spline end equipped hot stick
- Accommodates up to 556.5 ACSR or 1.1" total diameter

PATENT NO. US8298343

Ice Wacker - Polymeric Ice Removal Tool



Before you destroy the end section of a hot stick attach the "Ice Wacker" and safely remove ice and debris from overhead lines and equipment. Features:

ITEM NUMBER	DESCRIPTION
USIR-005-CA	5' ICE ROLLER (1 SECTION)
USIR-010-CA	10' ICE ROLLER (1 SECTION)
USIR-015-CA	15' ICE ROLLER (2 SECTIONS)
USSA-IBH	ICE BREAKER SPLINE END ATTACHMENT
USSA-ASD	POLYMERIC ICE REMOVAL TOOL

- Heavy duty white polymeric material
- aluminum end attaches to any spline end equipped hot stick

Expendable Fuse Tube Caps





Utility Solutions Expendable Fuse Caps are manufactured in accordance with ANSI C37.42 design criteria concerning thread pitch and venting pressure. The Utility Solutions line of expendable caps will work on all 100 and 200





USCO-063

Amp expendable fuse tubes. Stamped "E" on button head signifies Expendable Cap.

The USCO-062 & USCO-063 use a "stove pipe" design which directs expelled gases vertically for close horizontal phase-to-phase construction.

	USCO-060	USCO-061	USCO-062	USCO-063
GE Durabute part number	9F34ALW032	-	9F34ALW028	9F34ALW029
A.B. Chance	W700-0345	-	-	-
ABB part number	3872A21G01	161A292H04	3872A23G01	403A062G03
Cooper part number	F024X1C	F085X1C	-	-
Kearney part number	129052	129023	-	-
Fuse Tube Amperage Type	100 Amp	200 Amp	100 Amp	200 Amp
Size	1.1" dia x 5/8" high	1.4" dia x 5/8" high	1.1" dia x 1.4" high	1.4" dia x 1.5" high
Weight	1 oz	2 oz	2 oz	3 oz

ITEM NUMBER	DESCRIPTION
USCO-060	100 AMP EXPENDABLE FUSE TUBE CAP
USCO-061	200 AMP EXPENDABLE FUSE TUBE CAP
USCO-062	100 AMP STOVEPIPE EXPENDABLE FUSE TUBE CAP
USCO-063	200 AMP STOVEPIPE EXPENDABLE FUSE TUBE CAP

Underground Distribution

	Universal URD Wrench	28
1	Pad Mount Multi-Tool	29
	Padmount Hex Adapter Set	30
	Strip-N-Coil	31
THE SEED OF	BLUE STRIPE® Cable Hook Stick	32
	BLUE STRIPE® Switch Hook Stick	33



Product Dimension: 12" x 5" x 2.5"

Product Weight: 12 oz

The Universal URD Wrench is a multi-functional tool with several utility applications.

Features include an ANSI penta-head and a standard six point 3/4" wrench on opposite ends of an aluminum "T" handle. The stainless steel shaft includes a flat head screwdriver on the end of the 90 degree hook.

- · Open pad gear locks
- Lift manhole covers
- · Remove debris from pad gear locks pockets
- Pry open rusty pad gear doors
- · Flat head screwdriver
- · Penta-head and 34" wrench



3/4" Hex Wrench





ITEM NUMBER	DESCRIPTION
USUW-001	UNIVERSAL URD WRENCH

Pad Mount Multi-Tool



Product Dimension: 10" x 6" Product Weight: 1 lb 9 oz

The Pad Mount Multi-Tool is a heavy duty 4-way pad gear wrench that includes the most common fittings necessary for URD applications.

The wrench body is made from chrome plated cold rolled steel while each interchangeable 1/2" drive socket is secured with a set screw so they will not come loose inside a tool bin. The elongated lug wrench design can apply substantial torque to bolts located near ground level or in hard to reach locations.

Includes:

- · 3/4" Socket
- 5 Point Penta Socket
- · 9/16" Deep Well Socket
- Drag Link Socket



ITEM NUMBER	DESCRIPTION
USMT-001	PAD MOUNT MULTI-TOOL

Padmount Hex Adapter Set





The Padmount Hex Adapter Set includes two 3/4" drivers for a 3/8" and 5/16" Allen head connector commonly used on busbars inside URD pad gear. Works with any 3/4" open-end or box-end wrenches and any type of socket drivers (ratcheting or powered).





The low profile design allows access to connectors when space is limited. Just 1/2" is exposed above the bar, while a 1/2" allen driver fully engages the connector to avoid stripping. Low profile means less chance of touching other connections or exposed metal.

- Each adapter is made from hardened steel and chromed for long life.
- Includes one 3/8" adapter and one 5/16" adapter.
- Five Year Warranty!

Another *Lineman Idea* from Utility Solutions, Inc!



ITEM NUMBER	DESCRIPTION
USMT-PHA	PADMOUNT HEX ADAPTER SET



Strip-N-Coil





Product Dimension: 1.75" Dia x 7.5" Product Weight: 6 oz

The Strip-N-Coil is a heavy duty, onepiece underground cable stripper. It is machined from solid aluminum, does not use blades and requires no adjustments.

The Strip-N-Coil uses small holes at the base to hold a single concentric neutral wire. Twisting along the cable easily cuts

the outer insulation or jacket. Once the outer jacket is removed, the Strip-N-Coil quickly twists all the concentric neutrals into a tight compact bundle using the large hook end.

The Strip-N-Coil works on underground cable from #2 through 750 MCM and operates with a 7/16" socket drive.



ITEM NUMBER	DESCRIPTION
USCS-001	STRIP-N-COIL

BLUE STRIPE® Cable Hook Stick

The Utility Solutions BLUE STRIPE® Cable Hook Stick enables safe and secure handling of installed underground cables. The 11/4" diameter straight stick includes a stainless steel handle and a 5" tempered steel hook. An optional Shovel Handle (-SH) is also available.


The hook is powder coated in hi-visibility safety green and is aligned with our patented BLUE STRIPE®. This alignment gives the operator a visual indication of where the hook is when submerged or in low visibility conditions.

The stick is made of high performance, closed cell foam filled fiberglass. All BLUE STRIPE $^{\odot}$ Fiberglass Sticks are manufactured to meet industry standards including OSHA, ASTM and IEC as applicable.



ITEM NUMBER	DESCRIPTION
USCH-006	6 FT. BLUE STRIPE® CABLE HOOK STICK
USCH-004	4 FT. BLUE STRIPE® CABLE HOOK STICK
USCH-003	3 FT. BLUE STRIPE® CABLE HOOK STICK
USCH-002	2 FT. BLUE STRIPE® CABLE HOOK STICK
-SH	OPTIONAL SHOVEL HANDLE

BLUE STRIPE® Switch Hook Stick



ITEM NUMBER	DESCRIPTION
USSH-004	4 FT. BLUE STRIPE® SWITCH HOOK STICK

Fiberglass Hot Sticks

• 10	BLUE STRIPE® Telescopic Hot Sticks	36
ACTION TOTAL	BLUE STRIPE® Measuring Sticks	38
1 description 1 to 1	BLUE STRIPE® Take-Apart Hot Sticks	39
	BLUE STRIPE® Heavy Duty Telescopic Sticks	40
	BLUE STRIPE® Heavy Duty Substation Sticks	41
	BLUE STRIPE® Shotgun Sticks	42
	BLUE STRIPE® Universal Straight Sticks	44
	BLUE STRIPE® Disconnect Head Straight Sticks	45
	BLUE STRIPE® Switch Head Straight Sticks	45
	BLUE STRIPE® Discharge Hook	46
	BLUE STRIPE® Rescue Hook	47
-	BLUE STRIPE® Telescopic Range Pole	48
	BLUE STRIPE® Telescopic Stick Stopper	49
	Hot Stick Bags & Cases Case	50
	Boom Holster	51
-	Hot Stick Accessories	52
tund and C	Spline Torque Bar	52
- 100 Miles	BLUE STRIPE® Cloth & Wipes	54
	BLUE STRIPE® Hot Stick Wax & Cleaner	55

BLUE STRIPE® Telescopic Hot Sticks

SMOOTHER SURFACE

Conventional fiberglass construction uses a woven mat. This creates pockets and voids where dirt and moisture can collect. Our unique non-woven fiberglass is unidirectional which creates a smoother surface. The BLUE STRIPE® Fiberglass Hot Sticks have a lineman friendly grip, stay cleaner longer and are easier to clean and meet standards.







EPOXY RESIN

The BLUE STRIPE® Fiberglass Hot Stick line uses

Froxy resin which is the most water resistant, durable

Epoxy resin which is the most water resistant, durable and longest lasting resin available and has superior electrical properties. Our sticks have a very high resistance to failure due to water absorption or delamination.

HIGH PERFORMANCE CLOSED CELL FOAM

Foam filled tip sections add a measure of safety by sealing the interior which prevents water from entering. Our superior Closed Cell Foam construction is durable and long lasting; extending the safety margin and strength of the stick.

EASY TIP LOCK REPLACEMENT (patent pending)







Our patent pending Easy Tip Lock Replacement feature saves time and money. Buttons

can be replaced without sacrificing the entire tip section. The repair is easy enough to be done in the field so sticks stay on the job longer and repair costs go down. Bucket operable models not available with Tip Lock feature.

BLUE STRIPE® PATENTED ALIGNMENT FEATURE

The most revolutionary design change to hot sticks since fiberglass is our patented BLUE STRIPE® alignment feature. Extending even our 55 footer is easy with this



ingenious button alignment feature. These products are patent protected under Patent number 6,875,917 and other patents pending.

CNC MACHINED BUTTONS & SPLINE ENDS

The most vulnerable parts of any stick are the spring loaded plastic buttons and the spline ends. Molded and cast parts can be less expensive to produce but are often less durable. We machine each button and aluminum spline end out of solid material.

APPROVED AND IN STOCK

Our U.S. production capabilities are able to stay ahead of demand so we always have your next stick in stock. All BLUE STRIPE® Fiberglass Sticks are manufactured to meet industry standards including OSHA, ASTM and IEC as applicable.

	SI	ZE	CLOSED LENGTH	BASE DIA.	NO . OF SECTIONS	WEIGHT	OPERATING LENGTHS	PROTECTIVE BAG	
GROUND (GROUND OPERABLE w/ Tip Lock								
USTS-055	55 FT.	16.8 m	69.5"	3 11/16"	12	25 lbs 4 oz	55',50',45',40',35'	USSB-006	
USTS-050	50 FT.	15.2 m	68"	3 1/2"	11	20 lbs	50',45',40',35',30'	USSB-000	
USTS-045	45 FT.	13.7 m	66"	3 1/8"	10	16 lbs 8 oz	45',40',35',30',26'		
USTS-040	40 FT.	12.2 m	65"	2 7/8"	9	13 lbs 8 oz	40',35',30',26',21'	USSB-008	
USTS-035	35 FT.	10.6 m	63"	2 5/8"	8	11 lbs	35',30',26',21',17'	USSB-008	
USTS-030	30 FT.	9.1 m	62"	2 3/8"	7	8 lbs 14 oz	30',26',21',17'		
USTS-025	25 FT.	7.6 m	60"	2 1/8"	6	6 lbs 14 oz	26',21',17'		
USTS-020	20 FT.	6.2 m	58"	1 7/8"	5	5 lbs 3 oz	21',17'	USSB-005	
USTS-016	16 FT.	4.9 m	56"	1 5/8"	4	4 lbs	16',12'		
BUCKET O	PERABI	E w/ No	Tip Lock						
USTS-012	12 FT.	3.7 m	30"	2 5/8"	7	5 lbs 11 oz	12'		
USTS-010	10 FT.	3 m	28"	2 3/8"	6	4 lbs 11 oz	10'		
USTS-008	8 FT.	2.5 m	26"	2 1/8"	5	3 lbs 11 oz	8'	USSB-003	
USTS-006	6 FT.	1.8 m	26"	1 7/8"	4	2 lbs 8 oz	6'		
USTS-004	4 FT.	1.2 m	26"	1 5/8"	3	2 lbs	4'		
USSA-ETE	5 FT.	1.5 m	56"	1 1/4"	1	1 lbs	adds 56"	USSB-005	

OPTIONS:



Protective Bag



5 FT Extension w/ Spline Ends



ADD "-N" Non-Tip Lock



ADD "-EM" or "-MM" for Measuring (see pg 38)



ADD "-BOOT" Heavy Duty Rubber Boot



Protective Bands Come Standard On Every Telescopic Stick.









Check out our cleaning products on Page 54.

BLUE STRIPE® Measuring Sticks

The BLUE STRIPE® Measuring Sticks offer easy and accurate method for infield measuring while also functioning as fully rated telescopic hot sticks. Large, clear English (EM) or Metric (MM) measurements run along side our patented BLUE STRIPE® feature.

The BLUE STRIPE® Measuring Stick uses our advanced composite construction with epoxy resin and unique non-woven fiberglass to create a smooth, durable surface that resists water absorption.

STANDARD

Our Standard Measuring Stick is the only round telescoping hot stick available in **EIGHT different sizes**. Choose from 16' to 50', English or Metric versions.

TAKE-APART

Our New BLUE STRIPE® Take-Apart Measuring Stick is the industry's first round measuring stick with removable sections. This is the most versatile telescopic hot stick available. It can operate live-line equipment from the ground, a bucket and can now accurately perform infield measurements.

These products are patent protected under Patent number 6,875,917 and other patents pending. All BLUE STRIPE® Fiberglass Sticks

are manufactured to meet industry standards including OSHA, ASTM and IEC as applicable.

аррисаые.								
ENGLISH (Feet/Inches)	METRIC (Meters/Centimeters)	SIZE		CLOSED LENGTH	WEIGHT	PROTECTIVE BAG		
STANDARD w/ Non-Tiplock								
USTS-050-EM	USTS-050-MM	50 FT.	15.2 m	68"	20 lbs	USSB-006		
USTS-045-EM	USTS-045-MM	45 FT.	13.7 m	66"	16 lbs 8 oz			
USTS-040-EM	USTS-040-MM	40 FT.	12.2 m	65"	13 lbs 8 oz	USSB-008		
USTS-035-EM	USTS-035-MM	35 FT.	10.6 m	63"	11 lbs	0002-000		
USTS-030-EM	USTS-030-MM	30 FT.	9.1 m	62"	8 lbs 14 oz			
USTS-025-EM	USTS-025-MM	25 FT.	7.6 m	60"	6 lbs 14 oz			
USTS-020-EM	USTS-020-MM	20 FT.	6.2 m	58"	5 lbs 3 oz	USSB-005		
USTS-016-EM	USTS-016-MM	16 FT.	4.9 m	56"	4 lbs			
TAKE-APART w	/ Tiplock							
USTS-TA-045-EM	USTS-TA-045-MM	45 FT.	13.7 m	71"	16.5 lbs			
USTS-TA-040-EM	USTS-TA-040-MM	40 FT.	12.2 m	69"	13.5 lbs	USSB-006		
USTS-TA-035-EM	USTS-TA-035-MM	35 FT.	10.6 m	68"	11 lbs			

OPTIONS:



ADD "-TL" Tip Lock (Standard Only)



ADD "-N" Non-Tip Lock (Take-Apart Only)



ADD "-BOOT" Heavy Duty Rubber Boot

ADD -PHE for Plastic Hook End (replaces Spline End - Standard Only)

BLUE STRIPE® Take-Apart Hot Sticks



Introducing the industry's first round telescopic hot stick with removable sections. Our patent pending design uses interlocking channels that line up with our BLUE STRIPE® feature creating strong joints that come apart with a push of a button.

The BLUE STRIPE® Take-Apart Hot Stick uses our advanced composite construction with epoxy resin and unique non-woven fiberglass to create a smooth, durable surface that resists water absorption.

Features:

- Removable sections offer versatility and easy maintenance
- Round sections operate smoothly without binding or sticking
- "No pinch" buttons are durable and easy to operate

These products are patent protected under Patent number 6,875,917 and other patents pending. All BLUE STRIPE® Fiberglass Sticks are manufactured to meet industry standards including OSHA, ASTM and IEC as applicable.



	SIZE		CLOSED LENGTH	NO . OF SECTIONS	WEIGHT	PROTECTIVE BAG
USTS-TA-045	45 FT.	13.7 m	71"	10	16.5 lbs	
USTS-TA-040	40 FT.	12.2 m	69"	9	13.5 lbs	USSB-006
USTS-TA-035	35 FT.	10.6 m	68"	8	11 lbs	USSB-000
USTS-TA-030	30 FT.	9.1 m	66"	7	9 lbs	
USTS-TA-025	25 FT.	7.6 m	64"	6	7 lbs	
USTS-TA-020	20 FT.	6.2 m	63"	5	5 lbs	USSB-008
USTS-TA-016	16 FT.	4.9 m	61"	4	4 lbs	

OPTIONS:



ADD "-EM" or "-MM" for Measuring (select sizes see pg 36)



ADD "-N" Non-Tip Lock



ADD "-BOOT" Heavy Duty Rubber Boot

BLUE STRIPE® Heavy Duty Telescopic Sticks



The BLUE STRIPE® Heavy Duty Telescopic Stick has been designed for maximum strength. The wall thickness of section #1 is nearly double that of a standard foam filled section. The machined spline end assembly is pinned and glued to handle higher torque applications.





Hot line workers using load break tools or operating heavy switches will often exceed the design limitations (pushing, pulling, or twisting) of standard telescopic sticks. Our HD series sticks have been specifically designed for such applications and can hold up to the daily rigors that lineman require.

The epoxy resin and unique non-woven fiberglass construction creates a smooth durable surface that resists water absorption. Our patented BLUE STRIPE® feature takes the hassle out of lining up buttons.

These products are patent protected under Patent number 6,875,917 and other patents pending. All BLUE STRIPE® Fiberglass Sticks are manufactured to meet industry standards including OSHA, ASTM and IEC as applicable.

Available in sizes from 16 ft. to 40 ft.

	SIZE	CLOSED LENGTH	WEIGHT	OPERATING LENGTHS	PROTECTIVE BAG
USTS-HD-040	40 ft.	65"	17 lb 4 oz	40',35',30',26',21'	
USTS-HD-035	35 ft.	63"	14 lb 4 oz	35',30',26',21',17'	USSB-008
USTS-HD-030	30 ft.	62"	11 lb 12 oz	30',26',21',17'	
USTS-HD-025	25 ft.	60"	9 lb 10 oz	26',21',17'	
USTS-HD-020	20 ft.	58"	7 lb 10 oz	21',17'	USSB-005
USTS-HD-016	16 ft.	56"	5 lb 15 oz	16',12'	



Heavy Duty Rubber Boot comes standard

BLUE STRIPE® Heavy Duty Substation Sticks

Our Substation Sticks are robust, compact and built for heavy duty substation applications.



- · Dual Button Design For Added Strength
- · High Performance Closed Cell Foam Filled Inner Section
- · Compact Telescopic Design
- Patented BLUE STRIPE® Alignment Feature (These products are patent protected under Patent number 6,875,917 and other patents pending)

All BLUE STRIPE® Fiberglass Sticks are manufactured to meet industry standards including OSHA, ASTM and IEC as applicable.

	Description	Collapsed Length	Operating Lengths	Diameter	Weight
USTS-H02-DH	2 SECTION SUBSTATION STICK w/ DISCONNECT HEAD				
USTS-H02-SE	2 SECTION SUBSTATION STICK w/ SPLINE END AND HOT STICK PROBE	7' 6"	40' 40' 44' 40'	INNER: 1.25"	6 lbs.
USTS-H02-SH	2 SECTION SUBSTATION STICK w/ SWITCH HEAD	7.6	13', 12', 11', 10'	OUTER: 1.5"	6 IDS.
USTS-H02-QC	2 SECTION SUBSTATION STICK w/ QUICK CONNECT HEX HEAD				
USTS-H03-DH	3 SECTION SUBSTATION STICK w/ DISCONNECT HEAD				
USTS-H03-SE	3 SECTION SUBSTATION STICK w/ SPLINE END AND HOT STICK PROBE	7' 8"	18' 6", 17' 6", 16' 6", 15' 6",	INNER: 1.25"	9 lbs.
USTS-H03-SH	3 SECTION SUBSTATION STICK w/ SWITCH HEAD	7.8"	13' 3", 12' 3", 11' 3", 10' 3"	MIDDLE: 1.5" OUTER: 1.75"	9 IOS.
USTS-H03-QC	3 SECTION SUBSTATION STICK w/ QUICK CONNECT HEX HEAD				



Heavy Duty Rubber Boot



USSB-010 Protective Bag

BLUE STRIPE® Shotgun Sticks



Utility Solutions offers both internal rod and external rod fixed length shotgun sticks.

BLUE STRIPE® Shotgun Sticks are manufactured from the highest electrical grade insulated fiberglass. Some of the features include:

- Replaceable hanger hooks.
- Patented BLUE STRIPE® feature. When the stripe is facing up, the stainless steel hook will open downward minimizing accidental drops.
- · Stainless steel operating hook.
- Multiple rod guides ensure smooth operation.
- High performance closed cell foam prevents water absorption (external rod models).
- Rubber Boot, spline end, socket adapter or quick connect options available.

Standard model internal and external shotgun sticks utilize a full view side break hook (hook pivots in the horizontal plane in relation to the hook release trigger). Add the -BBH designation* to any internal rod shotgun stick to specify a bottom break hook (hook pivots in the vertical plane in relation to the hook release trigger).

Rugged and Versatile





Order an optional Hand Guard (USSA-HG1) to clearly mark minimum distance.

These products are patent protected under Patent number 6,875,917 and other patents pending. All BLUE STRIPE® Fiberglass Sticks are manufactured to meet industry standards including OSHA, ASTM and IEC as applicable.

Shotgun sticks are available with four standard end options:



SE - Universal Spline End



QC - Quick Connect Hex Head

INTERNAL ROD	EXTERNAL ROD	SIZE		WEIGHT	BAG				
	with Rubber End Cap (EC)								
USSG-004-IREC	USSG-004-EREC	4' 6"	1.4 m	4 lb 4 oz	USSB-005				
USSG-006-IREC	USSG-006-EREC	6' 6"	2 m	5 lb 3 oz	USSB-007				
USSG-008-IREC	USSG-008-EREC	8' 6"	2.6 m	5 lb 14 oz	USSB-009				
USSG-010-IREC	USSG-010-EREC	10' 6"	3.2 m	6 lb 13 oz	USSB-011				
USSG-012-IREC	USSG-012-EREC	12' 6"	3.8 m	9 lb 8 oz	USSB-012				
	with Universa	al Spline En	d (SE)						
USSG-004-IRSE	USSG-004-ERSE	4' 7.5"	1.4 m	4 lb 8 oz	USSB-005				
USSG-006-IRSE	USSG-006-ERSE	6' 7.5"	2 m	5 lb 7 oz	USSB-007				
USSG-008-IRSE	USSG-008-ERSE	8' 7.5"	2.6 m	6 lb 2 oz	USSB-009				
USSG-010-IRSE	USSG-010-ERSE	10' 7.5"	3.2 m	7 lb 1 oz	USSB-011				
USSG-012-IRSE	USSG-012-ERSE	12' 7.5"	3.8 m	9 lb 12 oz	USSB-012				
	with Female ½" So	cket Adapt	or End (FA	١)					
USSG-004-IRFA	USSG-004-ERFA	4'7"	1.4 m	4 lb 14 oz	USSB-005				
USSG-006-IRFA	USSG-006-ERFA	6' 7"	2 m	5 lb 13 oz	USSB-007				
USSG-008-IRFA	USSG-008-ERFA	8'7"	2.6 m	6 lb 8 oz	USSB-009				
USSG-010-IRFA	USSG-010-ERFA	10'7"	3.2 m	7 lb 7 oz	USSB-011				
USSG-012-IRFA	USSG-012-ERFA	12' 7"	3.8 m	10 lb 2 oz	USSB-012				
	with Quick Conne	ct Hex Head	d End (QC)					
USSG-004-IRQC	USSG-004-ERQC	4' 7.25"	1.4 m	4 lb 8 oz	USSB-005				
USSG-006-IRQC	USSG-006-ERQC	6' 7.25"	2 m	5 lb 7 oz	USSB-007				
USSG-008-IRQC	USSG-008-ERQC	8' 7.25"	2.6 m	6 lb 2 oz	USSB-009				
USSG-010-IRQC	USSG-010-ERQC	10' 7.25"	3.2 m	7 lb 1 oz	USSB-011				
USSG-012-IRQC	USSG-012-ERQC	12' 7.25"	3.8 m	9 lb 12 oz	USSB-012				

^{*}Add -BBH for optional Bottom Break Hook

BLUE STRIPE® Foam Filled Straight Sticks

All Utility Solutions straight sticks are manufactured from the highest quality electrical grade fiberglass. Wall thickness has been engineered to provide the utmost in mechanical strength to meet the rigors of pushing, pulling or twisting of stubborn equipment.



Each stick interior is filled with a high performance closed cell foam to prevent water absorption. The stick exterior has been chemically sealed to provide a smooth surface texture for easy cleaning.

All BLUE STRIPE® Fiberglass Sticks are manufactured to meet industry standards including OSHA, ASTM and IEC as applicable.

BLUE STRIPE® Universal Straight Sticks



PROTECTIVE BAG SIZE DIAMETER **ENDS** 1.25 USSS-S-104 1.2 m SPLINE END / RUBBER END CAP USSB-005 USSB-006 USSS-S-106 1.25 SPLINE END / RUBBER END CAP USSS-S-108 g, 2.5 m 1 25 SPLINE END / BUBBER END CAP USSB-010 SPLINE END / RUBBER END CAP USSB-011 USSS-S-110 10 3 m 1.25 USSS-S-112 3.7 m 1.25 SPLINE END / RUBBER END CAP USSB-012 USSS-H-110 3 m 1.5 SPLINE END / RUBBER END CAP USSB-011 SPLINE END / BUBBER END CAP USSS-H-112 12 3.7 m 1.5 USSB-012 USSS-S-204 1.2 m 1.25 SPLINE END / SPLINE END USSB-005 USSS-S-206 1.8 m 1.25 SPLINE END / SPLINE END USSB-006 11555-5-208 SPLINE END / SPLINE END USSB-010 2.5 m 1 25 SPLINE END / SPLINE END USSS-S-210 10 3 m 1.25 USSB-011 USSS-S-212 SPLINE END / SPLINE END USSB-012 3.7 m 1.25" SPLINE END / SPLINE END USSS-H-210 3 m 1.5" USSB-011 SPLINE END / SPLINE END USSB-012 USSS-H-212 3.7 m 1.5"

Each stick includes a replaceable, vinyl coated steel hanger.



BLUE STRIPE® Switch Head Straight Sticks



	SIZE		DIAMETER	ENDS	PROTECTIVE BAG
USSS-004-EC/SH	4'	1.2 m	1.25"	SWITCH HEAD / RUBBER END CAP	USSB-005
USSS-006-EC/SH	6'	1.8 m	1.25"	SWITCH HEAD / RUBBER END CAP	USSB-006
USSS-008-EC/SH	8'	2.5 m	1.25"	SWITCH HEAD / RUBBER END CAP	USSB-010
USSS-010-EC/SH	10'	3 m	1.25"	SWITCH HEAD / RUBBER END CAP	USSB-011
USSS-012-EC/SH	12'	3.7 m	1.25"	SWITCH HEAD / RUBBER END CAP	USSB-012
USSS-H06-EC/SH	6'	1.8 m	1.5"	SWITCH HEAD / RUBBER END CAP	USSB-006
USSS-H08-EC/SH	8'	2.5 m	1.5"	SWITCH HEAD / RUBBER END CAP	USSB-010
USSS-H10-EC/SH	10'	3 m	1.5"	SWITCH HEAD / RUBBER END CAP	USSB-011
USSS-H12-EC/SH	12'	3.7 m	1.25"	SWITCH HEAD / RUBBER END CAP	USSB-012

BLUE STRIPE® Disconnect Head Straight Sticks



	SIZE		DIAMETER	ENDS	PROTECTIVE BAG
USSS-004-EC/DH	4'	1.2 m	1.25"	DISCONNECT HEAD / RUBBER END CAP	USSB-005
USSS-006-EC/DH	6'	1.8 m	1.25"	DISCONNECT HEAD / RUBBER END CAP	USSB-006
USSS-008-EC/DH	8'	2.5 m	1.25"	DISCONNECT HEAD / RUBBER END CAP	USSB-010
USSS-010-EC/DH	10'	3 m	1.25"	DISCONNECT HEAD / RUBBER END CAP	USSB-011
USSS-012-EC/DH	12'	3.7 m	1.25"	DISCONNECT HEAD / RUBBER END CAP	USSB-012
USSS-H06-EC/DH	6'	1.8 m	1.5"	DISCONNECT HEAD / RUBBER END CAP	USSB-006
USSS-H08-EC/DH	8'	2.5 m	1.5"	DISCONNECT HEAD / RUBBER END CAP	USSB-010
USSS-H10-EC/DH	10'	3 m	1.5"	DISCONNECT HEAD / RUBBER END CAP	USSB-011
USSS-H12-EC/DH	12'	3.7 m	1.5"	DISCONNECT HEAD / RUBBER END CAP	USSB-012

Need a custom stick? We can make any size stick with any combination of end attachments. Call the factory or your representative for all the available options.

OPTION:



Quick Connect Hex Head

"QC" option available on any size straight stick

Example: USSS-008-EC/QC

BLUE STRIPE® Discharge Hook



ITEM NUMBER	DESCRIPTION
USDH-004	11/4" X 4' (1.2 M) DISCHARGE HOOK
USDH-001-SE	11/4" X 1' (.3 M) DISCHARGE HOOK ATTACHMENT WITH SPLINE END


BLUE STRIPE® Rescue Hook

The Utility Solutions Rescue Hooks are used to remove an injured worker from hazardous locations, including confined spaces, electrical gear and vaults.

The standard model Rescue Hook is made of high performance, 1.25" diameter closed cell foam filled fiberglass and includes a heavy duty rubber boot. The telescopic model has an internal 1.25" diameter closed cell foam filled fiberglass section which collapses into a 1.75" diameter outer section. Two machined buttons secure the Rescue Hook in the open position.

Both models use a 20" wide tempered steel hook that is powder-coated in high visibility yellow. The innovative design allows the hook to separate for freight savings and ease of use via the included Allen wrench and fasteners.

All BLUE STRIPE® Fiberglass Sticks are manufactured to meet industry standards including OSHA, ASTM and IEC as applicable.





Telescopic Version uses 2 Buttons for added strength

ITEM NUMBER	DESCRIPTION			
USRH-006	RESCUE HOOK 6 FT.			
USRH-008	RESCUE HOOK 8 FT.			
USRH-010	RESCUE HOOK 10 FT.			
USRH-T-006	TELESCOPIC RESCUE HOOK 6 FT.			
USRH-T-008	TELESCOPIC RESCUE HOOK 8 FT.			

BLUE STRIPE® Telescopic Range Pole

Our Telescopic Range Poles are robust, compact and include similar features as our live-line fiberglass hot sticks.

Each pole includes:

- Red & Yellow Contrasting Segments
 12" apart for easy sighting and measuring at a distance
- Metal Eyelet tip for attaching flags or ribbon
- Rugged Steel Pointed Base
- · Heavy Duty Aluminum Foot
- · Compact Telescopic Design
- Patented BLUE STRIPE® Alignment Feature (These products are patent protected under Patent number 6,875,917 and other patents pending)

Available in three sizes: 16', 20', 25'





Heavy Duty Aluminum Foot includes point protector



Range Poles should be supported at all times when extended. Do not rely on the pointed base alone to secure a Range Pole.

	SIZE	CLOSED LENGTH	NO. OF SECTIONS	WEIGHT	OPERATING LENGTHS	PROTECTIVE BAG
USRP-016	16 ft.	63"	4	4 lb 9 oz	16',12'	
USRP-020	20 ft.	65"	5	6 lb 4 oz	21',17'	USSB-006-RP
USRP-025	25 ft.	67"	6	7 lb 9 oz	26', 21',17'	

BLUE STRIPE® Telescopic Stick Stopper

Made from durable EPDM rubber, the BLUE STRIPE® Telescopic Stick Stopper attaches to any telescopic stick from 25ft to 50ft. The 3-in-1 design installs easily.

- USSA-SS1
 Utility Solutions Inc.
- Locks in quick and keeps all sections collapsed
- Creates a handle for removing from tubes, bins or other hard to reach places
- · Provides surface protection against abrasive storage locations



Catalog Number	BLUE STRIPE®	HASTINGS	CHANCE	DIA.
USSA-SS1	USTS-025 USTS-030 USTS-HD-020 USTS-HD-025	S/ST-225 S/ST-230 SH-200 SH-250	C4031021 C4031021	2" - 2 3/8"
USSA-SS2	USTS-035 USTS-040 USTS-HD-030 USTS-HD-035	S/ST-235 S/ST-240 SH-250 SH-230 SH-235	C4031022 C4031739 T4033349 C4031600 C4031601 C4031602	2 3/8" - 2 7/8"
USSA-SS3	USTS-045 USTS-050 USTS-HD-040	S/ST-240		3" - 3 1/2"

Sold individually or in packs of 6 per size



Bucket Stick Storage Case

Product Dimension: 4 " x 4 " x 32 "

Product Weight: 4 lb 8 oz

The Utility Solutions bucket stick storage case will work with any size bucket sick on the market. Molded from tough waterproof blue polymer the bucket case conveniently clips to the side of the bucket without the need to drill or otherwise modify the bucket. The cover is secured to the base to prevent accidental loss and



drainage holes in the base provide rain drainage to ensure the interior stays dry. The cover/base design permits bucket stick storage without the need to rotate the hot stick probe end and permits one to grab the stick body when removing so as not to extend the stick.



Protective Bags for Fiberglass Sticks

Utility Solutions offers a complete line of fiberglass hot stick storage bags. Every bag is water resistant, mold resistant and incorporates a folded end snap lock.



ITEM NUMBER	DESCRIPTION
USBC-001	BUCKET STORAGE CASE
USSB-003	SOFT STICK BAG W/ SNAP (6" WIDE X 36" OAL)
USSB-005	SOFT STICK BAG W/ SNAP (6" WIDE X 65" OAL)
USSB-006	SOFT STICK BAG W/ SNAP (8.5" WIDE X 78" OAL)
USSB-007	SOFT STICK BAG W/ SNAP (6" WIDE X 89" OAL)
USSB-008	SOFT STICK BAG W/ SNAP (7.5" WIDE X 72" OAL)
USSB-009	SOFT STICK BAG W/ SNAP (6" WIDE X 113" OAL)
USSB-010	SOFT STICK BAG W/ SNAP (6" WIDE X 100" OAL)
USSB-011	SOFT STICK BAG W/ SNAP (6" WIDE X 135" OAL)
USSB-012	SOFT STICK BAG W/ SNAP (6" WIDE X 158" OAL)

Boom Holster



The Boom Holster is a unique two-piece hot stick holder that easily mounts on a boom. The rugged molded design is spring loaded at one end so an operator can remove and insert a hot stick with just one hand.

Disconnect and NEMA Switch heads conveniently fit into a slot closest to the operator. The Boom Holster is a convenient and safe way to secure a hot stick.





Installation is quick and easy with 3 supplied straps, ratchets and rubber pads. It mounts on round, square or oval booms of any size.

The Boom Holster can hold any length stick and adjusts to accommodate different sticks easily.

Your Favorite Stick Is Always in Reach

ITEM NUMBER	DESCRIPTION
USBC-002	BOOM HOLSTER WITH STRAPS



Hot Stick Accessories

We offer a wide range of hot stick accessories. All are tested and fit on a standard Universal Spline(SE).

Catalog Number	Name	Weight	Page
USSA-ETE	56" FIBERGLASS EXTENSION SPLINE ATTACHMENT	1 lb	37
USSA-ASD	POLYMERIC ICE REMOVAL SPLINE ATTACHMENT	1 lb	
USSA-BRH	POLYMERIC REMOVAL HOOK SPLINE ATTACHMENT	4 oz	
USSA-HG1	BLUE STRIPE HAND GUARD FOR 1 1/4" STICKS	5 oz	\rightarrow
USSA-HGR	VINYL COATED STEEL HANGER & CLAMP	4 oz	
USSA-HOE	HOE ATTACHMENT	8 oz	not shown
USSA-MSC	SHOESTRING CUTTER SPLINE ATTACHMENT (METAL)	4 oz	\rightarrow
USSA-ODP	DOUBLE PRONG STICK END	4 oz	\rightarrow
USSA-OEC	RUBBER END CAP FOR 1 1/4" DIA. FIBERGLASS	4 oz	\rightarrow
USSA-OHP	UNIVERSAL HOT STICK PROBE	8 oz	\rightarrow
USSA-OHP-F	UNIVERSAL HOT STICK PROBE WITH HI VISIBILITY FLUORESCENT COATING	8 oz	→
USSA-ORB	ROTARY BLADE SPLINE ATTACHMENT	4 oz	
USSA-ORP	ROTARY PRONG SPLINE ATTACHMENT	4 oz	
USSA-OSE	UNIVERSAL SPLINE END FOR 1 1/4" DIA. FIBERGLASS	6 oz	\rightarrow
USSA-PHE	PLASTIC HOOK END (replaces Aluminum Spline End)	4 oz	→
USSA-PSC	SHOESTRING CUTTER SPLINE ATTACHMENT (PLASTIC)	4 oz	not shown
USSA-STB-018	18" TORQUE BAR SPLINE ATTACHMENT	1 lb	Below
USSA-TSA	1/4"-20 THREADED STUD SPLINE ADAPTER	4 oz	\rightarrow

Spline Torque Bar



Product Dimensions: 1/4" Dia. x 18"

Product Weight: 1 lb

The Spline Torque Bar allows an operator to apply increased torque at a safe distance to insulated shotgun stick applications (when equipped with a universal spline end).

Tool consists of foam filled insulated fiberglass with a foam grip for operator comfort. Specially designed universal end is precision CNC machined from aluminum grade bar stock for superior strength.

HAVE AN IDEA. . . NEED SOMETHING SPECIAL?

We are constantly designing and engineering new tools and products for the electric power industry. Call or email us with YOUR ideas.



BLUE STRIPE® Cloth

Size: 18" x 18" (approximately)

Microfiber silicone impregnated hot stick wiping cloth.

Our unique microfiber material both contains more silicone and traps more dirt, dust and debris. Our cloth comes with a durable clear bag that is resealable.

The BLUE STRIPE® Cloth imparts a clear protective film of silicone on a hot stick. It complies with the OSHA requirement of daily inspection and wiping of high voltage rated fiberglass hot sticks.



OSHA Requires Daily Inspection & Wiping of Hot Sticks.

BLUE STRIPE® Wipes

Size: 8" x 12" Towel

Our daily hot sticks wipes are pre-moistened with silicone to leave behind a thin protective water repellent surface.

Perform a light cleaning and leave a thin layer of silicone on your hot stick every day to comply with OSHA requirements of daily inspection and wiping of high voltage rated fiberglass hot sticks.

Our BLUE STRIPE® Wipes come in our convenient dispenser box of 50 to mount on a wall.







ITEM NUMBER	DESCRIPTION
USTS-CLOTH	BLUE STRIPE® CLOTH
USTS-SILWIPE	BLUE STRIPE® WIPES (BOX OF 50)

BLUE STRIPE® Hot Stick Wax

14 oz. can

Our high grade Carnauba wax creates a high temperature, water resistant durable finish on fiberglass, gelcoat, painted metal and wood surfaces.

A good coat of Carnauba wax on any fiberglass product is recommended on a routine basis. Carnauba wax inherently repels water and dirt to optimize dielectric properties. Stay OSHA compliant and extend the life of your hot stick with our BLUE STRIPE® Hot Stick Wax.



Create a High Temp, Water Resistant Finish

HAZMAT - cannot ship air freight.

BLUE STRIPE® General Purpose Cleaner

1 US Gallon as mixed

We have created a specially formulated neutral cleaner for tools, trucks, fiberglass, painted surfaces, rubber goods and most any non-absorbing surface.

Freight Saving -Ships Concentrated



ITEM NUMBER	DESCRIPTION
USTS-WAX	BLUE STRIPE® HOT STICK WAX - 14oz CAN
USTS-CLEANER	BLUE STRIPE® GENERAL PURPOSE CLEANER - 1 Gallon as mixed

Metering Products



Meter Grabber

58



Electric Meter Jumper Leads

59

Meter Grabber

Product Dimensions: 6.8 " dia. x 15.5 "

Product weight: 2 lb 6 oz

Color: Clear with water cooler blue tint

The Utility Solutions Meter Grabber is an indispensable tool for electric meter installation, removal or changeouts. The Meter Grabber provides superior protection from exploding meters due to faults.

Operator protection is paramount therefore the Meter Grabber has no metal components about the tools working end. Side slots permit venting during a fault. The working end of the tool provides a positive capture around the entire base, eliminating the chance of a dropped or broken meter as well as offering additional mechanical leverage when removing stubborn meters.





Shav w ith in larcsheld o aid tion lp ratosafety (USMG-1)



Molded of a rugged polymer the tool is rugged, lightweight and tinted to allow the operator to visually observe the entire operation.

Optional carrying bag is constructed of heavy-duty water resistant fabric with a polymeric base.

ITEM NUMBER	DESCRIPTION
USMG-001	METER GRABBER
USMG-002	METER GRABBER WITH ARC SHIELD RINGS
USMG-001-BAG	CARRYING BAG FOR USMG-001
USMG-002-BAG	CARRYING BAG FOR USMG-002

Electric Meter Jumper Leads

Our Electric Meter Jumper Lead sets are a convenient and safe method to prevent a customer outage during a meter removal or change-out. They are constructed from #6 AWG highly flexible insulated copper.

The ferrule ends are machined of solid copper for utmost performance and beveled for easy push on installation. Simply push the meter lead end over the bypass horn and turn the knurled handle until the lead is tightly secured in place.

Leads are available with a 100 AMP breaker option (USJL-002). The resettable single pole 240 volt hydraulic breaker allows for added safety and protection of property.






Optional carrying bag is constructed of heavyduty water resistant fabric with a polymeric base.

ITEM NUMBER	DESCRIPTION
USJL-001	ELECTRIC METER JUMPER LEADS - FERRULE END (SET OF TWO)
USJL-002	ELECTRIC METER JUMPER LEADS - FERRULE END WITH 100 AMP BREAKER (SET OF TWO)
USMG-001-BAG	CARRYING BAG FOR USJL-001

Safety & Training




Load-Trainer II Transformer Simulator



The Load-Trainer II Transformer Simulator is a portable 3-phase trainer. The unique tactile interface offers an **immersive learning environment** for all levels of line-workers and utility personnel.

The unit includes color coded patch cords and a 7" interactive touch screen to combine a physical wiring environment with a computer controlled simulation. Users apply jumpers between source lines, transformers and a secondary system. When the 'TEST' button is pressed the simulator displays **phase-to-phase voltages**, **phase-to-neutral voltages**, **phase angles**, **load** and other key information based on the users wiring in real-time.

Kev principles and concepts of electrical distribution systems can be demonstrated: Wye, Delta, Polarity, Phase Rotation and Phase Angles. Trainers can even introduce faults on both the primary and



secondary, modify phase orientation. explore multiple secondary voltages and different transformer settings. simulates back-feeding and reduced capacity services so users learn and practice real-world troubleshooting.



The Load-Trainer II

Transformer Simulator is 27.5" wide x 19" tall x 3.5" deep and weighs just 16 pounds. It is constructed on a rugged polymer frame and includes built in legs that fold for easy transport. It is powered by standard 120V AC and includes a **cordless mouse**



and **HDMI output** for connecting a **monitor or projector**. The soft case includes padded corners and a pouch for accessories. The hard case includes heavy duty foam, storage area, and a spring loaded handle.

Take training beyond the text book with the Load-Trainer II Transformer Simulator from Utility Solutions, Inc.

HOW TO OTIDET	
ITEM NUMBER	DESCRIPTION
XFMR-001	LOAD-TRAINER II TRANSFORMER SIMULATOR
XFMR-001-LEADSET	EXTRA SET OF COLOR CODED PATCH CORDS
-S	SOFTCASE
-н	HARDCASE



Grounds Tester

Isolates Failure Location

Product Dimension: 20 " x 15 " x 7.5 "

Product Weight: 45 lbs

The USGT-600 Grounds Tester provides a straightforward means of evaluating in service grounding assemblies in compliance with ASTM standards. A built in voltmeter allows the operator to determine pass/fail criteria of various lengths of cable sizes #2 through double 4/0.

REACH Technology saves time and eliminates guess work by troubleshooting failed grounding assemblies and isolating the failure location.

The USGT-600 Grounds Tester is powered by standard 120V AC. The device is contained in a rugged case and ships with both brass ball stud and brass flat head electrodes.

Accessories:

- 1. 27kV ELBOW
- 2. 15 kV ELBOW
- 3. 27 kV BUSHING
- 4. 15 kV BUSHING
- 5. SUBSTATION CLAMP ADAPTOR







.

4

ITEM NUMBER	DESCRIPTION
USGT-600	GROUNDS TESTER
USGT-600-15KVELBOW	15 kV LOAD BREAK ELBOW ADAPTER
USGT-600-15KVBUSHING	15 kV LOAD BREAK BUSHING ADAPTER
USGT-600-27KVELBOW	27 kV LOAD BREAK ELBOW ADAPTER
USGT-600-27KVBUSHING	27 kV LOAD BREAK BUSHING ADAPTER
USGT-600-SUB	3 1/8" OD SUBSTATION CLAMP ADAPTER



5.

Tool Demonstration Trailers



Utility Solutions, Inc. tool demonstration trailers are located throughout North America.

They offer our entire line of products and a unique interactive environment to both inform and educate lineman.

Call your local sales representative to schedule a trailer visit.





Visit our Online Trailer Locator Call your Rep for a Demo

Rubber Goods

	Insulated Rubber Blankets	68
8	Blanket Clamp	69
	Klondike Clamp	70
	Blanket Mate Heavy Duty Blanket Holder	71
Ĉ	Jumper Hook	72
	Jumper-Aid™	73
Su	Bucket Mate Polymeric Hook	74

Insulated Rubber Blankets



Utility Solutions Insulated Rubber Blankets are Type II, Style "A" and manufactured from EPDM to provide maximum resistance to ozone damage. They are molded in high visibility yellow and are free from any internal reinforcement for maximum flexibility.

Utility Solutions blankets meet or exceed all applicable ASTM D-1048 performance criteria. An optional testing service is available from an independent NAIL certified laboratory. If chosen, a date stamp is applied to each blanket prior to shipping.

	CLASS	SIZE	DESIGN	NO. EYES	EYE DIAMETER	WEIGHT
USRB-36-6-SLD	4	36" X 36"	solid	6	.375"	8 lb 4 oz
USRB-36-28-SLT	4	36" X 36"	slotted	28	.375"	8 lb 4 oz
USRB-22-28-SLT	4	22" x 22"	slotted	28	.375"	2 lb 8 oz

ITEM NUMBER	DESCRIPTION
USRB-36-6-SLD	36" INSULATED RUBBER BLANKET - SOLID
USRB-36-28-SLT	36" INSULATED RUBBER BLANKET - SLOTTED
USRB-22-28-SLT	22" INSULATED RUBBER BLANKET - SLOTTED
BLANKET DATESTAMP	OPTIONAL DATE STAMP APPLIED TO BLANKET

Blanket Clamp



USBA-002

Blanket Clamp designed for remote operation using a shotgun stick.

ITEM NUMBER	DESCRIPTION
USBA-001	BLANKET CLAMP - BOX OF 10
USBA-002	BLANKET CLAMP - STICK OPERABLE - BOX OF 10

Klondike Clamp

The Klondike Clamp safely and quickly secures rubber blankets without causing damage and eliminates the need for tie wrap, bungee cords, Velcro® or tape.



Save Time & Protect Blankets



The Klondike Clamp comes in 3 models:

- Standard Great on cross arms, bushings, poles and even pad mount gear.
- Large Easily fits Poles up to 20" diameter.

Hands-Free - This model attaches to a shotgun stick and offer hands-free operation.



The Klondike Clamp is made from a tough weather resistant polymer and assembled with stainless steel hardware.



HANDS-FREE - USCP-004





ITEM NUMBER	DESCRIPTION
USCP-001	6"-11" DIA. KLONDIKE CLAMP
USCP-002	11"-20" DIA. KLONDIKE CLAMP
USCP-004	6"-11" DIA. HANDS-FREE KLONDIKE CLAMP

Blanket Mate Heavy Duty Blanket Holder

Find it Hard to Position a Rlanket?



The Blanket Mate Heavy Duty Blanket Holder is an articulating magnet that safely and securely positions a rubber insulating blanket onto any metal surface. It is specifically designed to conform to curved and/or uneven surfaces. The tear drop shape end is manufactured from a unique polymer that remains strong and flexible even in cold weather.

Rubber insulating blankets can weigh as much as 9 lbs. and require heavy duty magnets to secure them safely. The Blanket Mate Heavy Duty Blanket Holder comes in either a 6 magnet or 8 magnet version.

This product comes with a 5 year unlimited warranty against breakage.





ITEM NUMBER	DESCRIPTION
USBM-001	BLANKET MATE - 6 MAGNET
USBM-002	BLANKET MATE - 8 MAGNET

Jumper Hook

Eliminate Jumper Lead Sag

Product Dimensions: 11" x 4.5" x .5"

Product Weight: 6 oz

The Jumper Hook is designed to support a temporary mechanical jumper without the use of tape, bungee cords or rope. The Jumper Hook can prevent potential cross-phasing and also minimizes swaying in high wind conditions.



Multiple Jumper Hooks effectively support and cradle long stretches of jumpers. The Jumper Hook installs easily with a gloved hand or shotgun stick. They will fit over

any class 2 or 3 line hose and exhibits a flash-over resistance of over 50 kV.

The Jumper Hook is made of a high visibility polymer material that can handle the rigors of daily use even in cold temperatures.



ITEM NUMBER	DESCRIPTION
USJH-001	JUMPER HOOK (6 per pack)



Jumper-Aid™

Product Dimensions: 14" x 10" x 1"

Product Weight: 1 lb 3 oz

The patented Jumper-Aid™ supports a temporary mechanical jumper during construction or maintenance. The unique pivoting design allows each arm to rotate 360 degrees to automatically lock in place without rope, tape or wires.

The Jumper-Aid™ can support a jumper from one phase/voltage while hanging from a conductor of a different voltage/phase. It supports a mechanical jumper wrapped in an insulating rubber blanket and fits over line hose.





The Jumper-Aid™ also fits over cross arms to create a temporary hanger that holds up to 100 lbs.


- · Eliminates Tape or Rope
- Supports Jumpers from Different Voltage/ Phases
- Hangs Over Cross Arms
- Prevents Jumper Sag

HOW TO ORDER

ITEM NUMBER	DESCRIPTION
USJH-002	JUMPER-AID™ BLANKET & JUMPER HOLDER



Bucket Mate Polymeric Hook



Product Dimensions: 6.5" x 6.5" x .5"

Product Weight: 5 oz

The Bucket Mate Polymeric Hook is the only rated bucket hook available with a 5 year warranty. Unlike conventional molded hooks the Bucket Mate is machined from high

performance polymer and far more rugged than traditional PVC. Each hook is rated to hold 75 lbs even in extreme

temperatures.

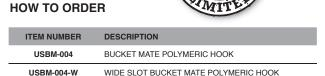
The Bucket Mate features a large hook to accept a tool bag, equipment or other large items on the interior side of the bucket. The opposing hook on the exterior side is a smaller ½" end that easily accepts blanket holes without damaging them.

The Wide Slot Bucket Mate can accommodate thicker insulated buckets.

This product comes with a 5 year unlimited warranty against breakage.











Appendix

Factory Certified Repair Service	76
LOAD-RANGER® XLT Parts Guide	77
Telescopic Hot Sticks Parts Guide	81
Shotgun Sticks Parts Guide	90
Sales Representative Directory	91
Standard Terms and Conditions	95

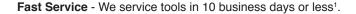
Factory Certified Repair Service

Utility Solutions, Inc. offers Factory Certified Repair services for our Load Break tools. Repairing these products requires unique skills, parts and tools that are offered by our factory. This ensures the safest and most reliable tools are in the field and ready for live line work

Benefits

Factory Trained Professionals - Utility Solutions, Inc. maintains a highly trained and skilled staff of repair technicians. These technicians report directly to Engineering and work alongside production. This enables them to have tools, parts and procedures necessary to offer the safest and most reliable tools to our customers.

Safety - Our Factory Certified Repairs produce safe, consistent and reliable tools for live line work. Our trained technicians ONLY work on our tools and have access to the latest parts and procedures. Tools repaired by the factory will have a long and useful life.



Extended Warranty - Using our Factory Certified Repair Service includes a 1 year warranty on parts and labor².

Instructions

Our Factory Certified Repair Service is easy to use; no RMA or pre-approval is necessary.

- Print and fill out a Repair Service Form, available on our website.
- 2. Carefully pack and ship the tool, along with the completed Repair Service Form to:

Utility Solutions, Inc

Attn: Repair

101 33rd Street Drive, S.E.

Hickory, NC 28602

3. Upon receipt of your tool an estimate of repairs will be sent to you for approval³. Service begins when our estimate is approved.

Notes:

- 1. Repairs begin once we receive approval of our estimate of repairs.
- 2. Refer to our Standard Terms & Conditions for warranty information.
- Approval includes acknowledging the repair level and price, agreeing to our terms & conditions and securing payment.



LOAD-RANGER® XLT Parts Guide

USLR-XLT-1 (and P models) USLR-XLT-2 (and P models)









XLT Repair Fastener Kit (2nd Gen) (Includes all necessary fasteners, B-01073 Loctite, B-01274 Contact Grease and C-01080 Split "O" Ring)



B-00159 LOAD BREAK TOOL FIBERGLASS CLEANER / WAX (16 oz Container)



B-00856 LOCTITE 425 (20 GRAM CONTAINER)



C-00497 XLT GUIDE PIN



C-00498 XLT THREADED PIN PLUG



C-00507 XLT STOP BAR



C-00509 XLT ARC SHIM



C-00513 XLT EXTERNAL GASKET



C-00517 XLT FEMALE CONTACT



C-00519 XLT SHORT CONDUCTOR PATH



C-00520 XLT-1 LONG CONDUCTOR PATH



C-00524 XLT END CAP (MOLDED)



C-00528 XLT-1 SPACER



C-00539 XLT EXTENDED HOOD



C-00541 XLT-2 LONG CONDUCTOR PATH



C-00554 XLT ARC SNUFFER



C-00558 XLT-2 SPACER



P-00043 XLT HOOK LOOP **ASSEMBLY**



P-00044 XLT MUFFLER CAP ASSEMBLY



P-00048 XLT-1 YELLOW TUBE ASSEMBLY



P-00049 XLT-1 PROBE SHAFT ASSEMBLY



P-00052 XLT OVERHEAD ARM ASSEMBLY



P-00055 XLT PADMOUNT ARM ASSEMBLY



P-00323 XLT-1 BLACK TUB / CAN ASSEMBLY



P-00325 XLT COUNTER ASSEMBLY



P-00447 XLT-2 YELLOW TUBE ASSEMBLY

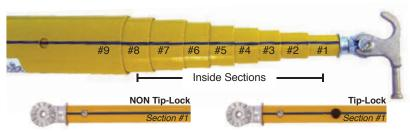


P-00449 XLT-2 PROBE SHAFT ASSEMBLY



P-00452 XLT-2 BLACK TUB / CAN ASSEMBLY

BLUE STRIPE® Hot Stick Parts Guide STANDARD TELESCOPIC




Ground Operable Fiberglass Sections

05051011 "	USTS-016	USTS-020	USTS-025	USTS-030	USTS-035	USTS-040	USTS-045	USTS-050	USTS-055
SECTION #	16'	20'	25'	30'	35'	40'	45'	50'	55'
#1 TIPLOCK					P-00800				
#1 NON TIPLOCK					P-00801				
#2					C-00620				
#3					C-00630				
#4 INSIDE					C-00	0640			
#4 OUTSIDE	P-00802								
#5 INSIDE						C-00650			
#5 OUTSIDE		P-00803							
#6 INSIDE						C-00	0660		
#6 OUTSIDE			P-00804						
#7 INSIDE							C-00670		
#7 OUTSIDE				P-00805					
#8 INSIDE							C-00	0680	
#8 OUTSIDE					P-00806				
#9 INSIDE								C-00690	
#9 OUTSIDE						P-00807			
#10 INSIDE								C-00	0700
#10 OUTSIDE							P-00808		
#11 INSIDE									C-01424
#11 OUTSIDE								P-00809	
#12 OUTSIDE									P-00810

Bucket Operable Fiberglass Sections

SECTION #	USTS-004	USTS-006	USTS-008	USTS-010	USTS-012
SECTION #	4'	6'	8'	10'	12'
#1 NON TIPLOCK			P-00811		
#2			C-00837		
#3 INSIDE			C-00	0838	
#3 OUTSIDE	P-00812				
#4 INSIDE				C-00840	
#4 OUTSIDE		P-00813			
#5 INSIDE				C-00	0842
#5 OUTSIDE			P-00814		
#6 INSIDE					C-00844
#6 OUTSIDE				P-00815	
#7 OUTSIDE					P-00816

TAKE-APART TELESCOPIC



NOTE: All sections of the Take-Apart Hot Stick come compete and fully assembled with buttons and plugs.

Contact factory for availability of individual components.




Take-Apart Fiberglass Sections

SECTION #	USTS-TA-016	USTS-TA-020	USTS-TA-025	USTS-TA-030	USTS-TA-035	USTS-TA-040	USTS-TA-045
SECTION #	16'	20'	25'	30'	35'	40'	45'
#1 TIPLOCK				P-00634			
#1 NON TIPLOCK				P-01101			
#2				P-01102			
#3				P-01103			
#4 INSIDE				P-0	1104		
#4 OUTSIDE - END CAP	P-01105						
#4 OUTSIDE - BOOT	P-00635						
#5 INSIDE					P-01106		
#5 OUTSIDE - END CAP		P-01107					
#5 OUTSIDE - BOOT		P-00636					
#6 INSIDE					P-01	1108	
#6 OUTSIDE - END CAP			P-01109				
#6 OUTSIDE - BOOT			P-00637				
#7 INSIDE						P-01110	
#7 OUTSIDE - END CAP				P-01111			
#7 OUTSIDE - BOOT				P-00638			
#8 INSIDE						P-0	1112
#8 OUTSIDE - END CAP					P-01113		
#8 OUTSIDE - BOOT					P-00639		
#9 INSIDE							P-01114
#9 OUTSIDE - END CAP						P-01115	
#9 OUTSIDE - BOOT						P-00640	
#10 OUTSIDE - END CAP							P-01117
#10 OUTSIDE - BOOT							P-00641

828.323.8914

HEAVY DUTY TELESCOPIC



Heavy Duty Fiberglass Sections

050

NOTE: Sections #1 and #2 are made specifically for the Heavy Duty Telescopic stick and come fully assembled (P-01225). All other sections use the Standard

Telescopic parts (but are numbered differently)

Example: C-00650 is both a Standard section #5 AND a Heavy Duty section #4.	USTS-HD-040 USTS-HD-045 USTS-HD-050	40, 45, 50,	P-01225 (Includes sections #1, #2, buttons, plugs and spline end fully assembled)				C-00660		C-00670		C-00680		C-00690		C-00700	P-00808	C-01424	P-00809	
#5 AND a l	USTS-HD-035	32,	ns, plugs and sp	C-00640	C-00650									P-00807					
ard section	USTS-HD-030	30,	ons #1, #2, butto	0-0								P-00806							
both a Stand	USTS-HD-025	25'	225 (Includes secti							P-00805									
: C-00650 is	USTS-HD-020	20,	P-01					P-00804											
Example	USTS-HD-016	16'				P-00803													
	# 100 L	# NO SECTION #	#1 & #2	#3	#4 INSIDE	#4 OUTSIDE	#8 INSIDE	#5 OUTSIDE	#6 INSIDE	#6 OUTSIDE	#7 INSIDE	#7 OUTSIDE	#8 INSIDE	#8 OUTSIDE	#9 INSIDE	#9 OUTSIDE	#10 INSIDE	#10 OUTSIDE	

ENGLISH MEASURING

NOTE: Measuring Stick Sections are unique for each size stick!

* NOTE OF	USTS-016-EM	USTS-020-EM	USTS-025-EM	USTS-030-EM	USTS-035-EM	USTS-040-EM	USTS-045-EM	USTS-050-EM
**************************************	16'	20,	25'	30,	35,	40,	45'	50'
#1 TIPLOCK	P-00800-016-EM	P-00800-020-EM	P-00800-025-EM	P-00800-030-EM	P-00800-035-EM	P-00800-040-EM	P-00800-045-EM	P-00800-050-EM
#1 NON TIPLOCK	P-00801-016-EM	P-00801-020-EM	P-00801-025-EM	P-00801-030-EM	P-00801-035-EM	P-00801-040-EM	P-00801-045-EM	P-00801-050-EM
#2	C-00620-016-EM	C-00620-020-EM	C-00620-025-EM	C-00620-030-EM	C-00620-035-EM	C-00620-040-EM	C-00620-045-EM	C-00620-050-EM
#3	C-00630-016-EM	C-00630-020-EM	C-00630-025-EM	C-00630-030-EM	C-00630-035-EM	C-00630-040-EM	C-00630-045-EM	C-00630-050-EM
#4 INSIDE		C-00640-020-EM	C-00640-025-EM	C-00640-030-EM	C-00640-035-EM	C-00640-040-EM	C-00640-045-EM	C-00640-050-EM
#4 OUTSIDE	P-00802							
#5 INSIDE			C-00650-025-EM	C-00650-030-EM	C-00650-035-EM	C-00650-040-EM	C-00650-045-EM	C-00650-050-EM
#5 OUTSIDE		P-00803						
#6 INSIDE				C-00660-030-EM	C-00660-035-EM	C-00660-040-EM	C-00660-045-EM	C-00660-050-EM
#6 OUTSIDE			P-00804					
#7 INSIDE					C-00670-035-EM	C-00670-040-EM	C-00670-045-EM	C-00670-050-EM
#7 OUTSIDE				P-00805				
#8 INSIDE						C-00680-040-EM	C-00680-045-EM	C-00680-050-EM
#8 OUTSIDE					P-00806			
#9 INSIDE							C-00690-045-EM	C-00690-050-EM
#9 OUTSIDE						P-00807		
#10 INSIDE								C-00700-050-EM
#10 OUTSIDE							P-00808	
#11 OUTSIDE								P-00809



METRIC MEASURING

NOTE: Measuring Stick Sections are unique for each size stick!

* Z	USTS-016-MM	USTS-020-MM	USTS-025-MM	USTS-030-MM	USTS-035-MM	USTS-040-MM	USTS-045-MM	USTS-050-MM
*	.91	20,	25'	30,	35,	40,	45'	50,
#1 TIPLOCK	P-00800-016-MM	P-00800-020-MM	P-00800-025-MM	P-00800-030-MM	P-00800-035-MM	P-00800-040-MM	P-00800-045-MM	P-00800-050-MM
#1 NON TIPLOCK	P-00801-016-MM	P-00801-020-MM	P-00801-025-MM	P-00801-030-MM	P-00801-035-MM	P-00801-040-MM	P-00801-045-MM	P-00801-050-MM
#2	C-00620-016-MM	C-00620-020-MM	C-00620-025-MM	C-00620-030-MM	C-00620-035-MM	C-00620-040-MM	C-00620-045-MM	C-00620-050-MM
#3	C-00630-016-MM	C-00630-020-MM	C-00630-025-MM	C-00630-030-MM	C-00630-035-MM	C-00630-040-MM	C-00630-045-MM	C-00630-050-MM
#4 INSIDE		C-00640-020-MM	C-00640-025-MM	C-00640-030-MM	C-00640-035-MM	C-00640-040-MM	C-00640-045-MM	C-00640-050-MM
#4 OUTSIDE	P-00802							
#5 INSIDE			C-00650-025-MM	C-00650-030-MM	C-00650-035-MM	C-00650-040-MM	C-00650-045-MM	C-00650-050-MM
#5 OUTSIDE		P-00803						
#6 INSIDE				C-00660-030-MM	C-00660-035-MM	C-00660-040-MM	C-00660-045-MM	C-00660-050-MM
#6 OUTSIDE			P-00804					
#7 INSIDE					C-00670-035-MM	C-00670-040-MM	C-00670-045-MM	C-00670-050-MM
#7 OUTSIDE				P-00805				
#8 INSIDE						C-00680-040-MM	C-00680-045-MM	C-00680-050-MM
#8 OUTSIDE					P-00806			
#9 INSIDE							C-00690-045-MM	C-00690-050-MM
#9 OUTSIDE						P-00807		
#10 INSIDE								C-00700-050-MM
#10 OUTSIDE							P-00808	
#11 OUTSIDE								P-00809

6671819101172131415161718191011821314151617181819101112131415161718181818181910111213141516171819191

ENGLISH TAKE-APART MEASURING

NOTE: Measuring Stick Sections are unique for each size stick!

7 20 10	USTS-TA-016-EM	USTS-TA-020-EM	USTS-TA-025-EM	USTS-TA-030-EM	USTS-TA-035-EM	USTS-TA-040-EM	USTS-TA-045-EM
SECTION #	16'	20,	25'	30,	35,	40,	45'
#1 TIPLOCK	P-00634-016-EM	P-00634-020-EM	P-00634-025-EM	P-00634-030-EM	P-00634-035-EM	P-00634-040-EM	P-00634-045-EM
#1 NON TIPLOCK	P-01101-016-EM	P-01101-020-EM	P-01101-025-EM	P-01101-030-EM	P-01101-035-EM	P-01101-040-EM	P-01101-045-EM
#2	P-01102-016-EM	P-01102-020-EM	P-01102-025-EM	P-01102-030-EM	P-01102-035-EM	P-01102-040-EM	P-01102-045-EM
#3	P-01103-016-EM	P-01103-020-EM	P-01103-025-EM	P-01103-030-EM	P-01103-035-EM	P-01103-040-EM	P-01103-045-EM
#4 INSIDE		P-01104-020-EM	P-01104-025-EM	P-01104-030-EM	P-01104-035-EM	P-01104-040-EM	P-01104-045-EM
#4 OUTSIDE-END CAP	P-01105						
#4 OUTSIDE-BOOT	P-00635						
#5 INSIDE			P-01106-025-EM	P-01106-030-EM	P-01106-035-EM	P-01106-040-EM	P-01106-045-EM
#5 OUTSIDE-END CAP		P-01107					
#5 OUTSIDE-BOOT		P-00636					
#6 INSIDE				P-01108-030-EM	P-01108-035-EM	P-01108-040-EM	P-01108-045-EM
#6 OUTSIDE-END CAP			P-01109				
#6 OUTSIDE-BOOT			P-00637				
#7 INSIDE					P-01110-035-EM	P-01110-040-EM	P-01110-045-EM
#7 OUTSIDE-END CAP				P-01111			
#7 OUTSIDE-BOOT				P-00638			
#8 INSIDE						P-01112-040-EM	P-01112-045-EM
#8 OUTSIDE-END CAP					P-01113		
#8 OUTSIDE-BOOT					P-00639		
#9 INSIDE							P-01114-045-EM
#9 OUTSIDE-END CAP						P-01115	
#9 OUTSIDE-BOOT						P-00640	
#10 OUTSIDE-END CAP							P-01117
#10 OUTSIDE-BOOT							P-00641

METRIC TAKE-APART MEASURING

NOTE: Measuring Stick Sections are unique for each size stick!

# NO ECTION	USTS-TA-016-MM	USTS-TA-020-MM	USTS-TA-025-MM	USTS-TA-030-MM	USTS-TA-035-MM	USTS-TA-040-MM	USTS-TA-045-MM
*	16'	20,	25'	30,	35,	40,	45,
#1 TIPLOCK	P-00634-016-MM	P-00634-020-MM	P-00634-025-MM	P-00634-030-MM	P-00634-035-MM	P-00634-040-MM	P-00634-045-MM
#1 NON TIPLOCK	P-01101-016-MM	P-01101-020-MM	P-01101-025-MM	P-01101-030-MM	P-01101-035-MM	P-01101-040-MM	P-01101-045-MM
#2	P-01102-016-MM	P-01102-020-MM	P-01102-025-MM	P-01102-030-MM	P-01102-035-MM	P-01102-040-MM	P-01102-045-MM
8#	P-01103-016-MM	P-01103-020-MM	P-01103-025-MM	P-01103-030-MM	P-01103-035-MM	P-01103-040-MM	P-01103-045-MM
#4 INSIDE		P-01104-020-MM	P-01104-025-MM	P-01104-030-MM	P-01104-035-MM	P-01104-040-MM	P-01104-045-MM
#4 OUTSIDE-END CAP	P-01105						
#4 OUTSIDE-BOOT	P-00635						
#8 INSIDE			P-01106-025-MM	P-01106-030-MM	P-01106-035-MM	P-01106-040-MM	P-01106-045-MM
#5 OUTSIDE-END CAP		P-01107					
#5 OUTSIDE-BOOT		P-00636					
#6 INSIDE				P-01108-030-MM	P-01108-035-MM	P-01108-040-MM	P-01108-045-MM
#6 OUTSIDE-END CAP			P-01109				
#6 OUTSIDE-BOOT			P-00637				
#7 INSIDE					P-01110-035-MM	P-01110-040-MM	P-01110-045-MM
#7 OUTSIDE-END CAP				P-01111			
#7 OUTSIDE-BOOT				P-00638			
#8 INSIDE						P-01112-040-MM	P-01112-045-MM
#8 OUTSIDE-END CAP					P-01113		
#8 OUTSIDE-BOOT					P-00639		
#9 INSIDE							P-01114-045-MM
#9 OUTSIDE-END CAP						P-01115	
#9 OUTSIDE-BOOT						P-00640	
#10 OUTSIDE-END CAP							P-01117
#10 OUTSIDE-BOOT							P-00641

HEAVY DUTY SUBSTATION

NOTE: All sections of the Substation Stick come compete and fully assembled with buttons and plugs.

Contact factory for availability of individual components.



SECTION #	USTS-H02-DH	USTS-H03-DH	USTS-HO2-SE	USTS-HO3-SE	USTS-HO2-QC	USTS-HO3-QC
#1 INSIDE	P-	00481	P-004	80	P-00	0184
#2 INSIDE		P-00186		P-00186		P-00186
#2 OUTSIDE-END CAP	P-00185		P-00185		P-00185	
#2 OUTSIDE-BOOT	P-00223		P-00223		P-00223	
#3 OUTSIDE-END CAP		P-00187		P-00187		P-00187
#3 OUTSIDE-BOOT		P-00205		P-00205		P-00205

PLUGS, BUTTONS, AND SPRINGS

(Includes Plug, Spring, Button, Spring Caps and Fasteners for one section)



STANDARD SECTION #	HEAVY DUTY SECTION#	# of SPRING CAPS	# FASTENER PINS*	PART#
#1 TIPLOCK BUTTON		0	1 ROLL PIN	P-00127
#1		0	2 ROLL PINS	P-00128
#2	#1	1	2 DRIVE PINS	P-00129
#3 INSIDE	#2	1	2 DRIVE PINS	P-00130
#4 INSIDE	#3	1	2 DRIVE PINS	P-00131
#5 INSIDE	#4	1	2 DRIVE PINS	P-00132
#6 INSIDE	#5 INSIDE	1	2 DRIVE PINS	P-00133
#7 INSIDE	#6 INSIDE	2	2 DRIVE PINS	P-00134
#8 INSIDE	#7 INSIDE	3	2 DRIVE PINS	P-00135
#9 INSIDE	#8 INSIDE	4	4 DRIVE PINS	P-00136
#10 INSIDE		5	4 DRIVE PINS	P-00137
#11 INSIDE		6	4 DRIVE PINS	P-00506

*NOTE: Drive Pins require a #15 drill bit. Roll Pins require a 1/8" drill bit. Only use flat head Drive Pins supplied by USI.

BUTTONS AND SPRING KITS



Individual Sections

STANDARD SECTION #	HEAVY DUTY SECTION #	# of SPRING CAPS	# FASTENER PINS*	PART#
#1 TIPLOCK BUTTON		0	1 ROLL PIN	P-00157
#1		0	2 ROLL PINS	P-00147
#2	#1	1	2 DRIVE PINS	P-00148
#3 INSIDE	#2	1	2 DRIVE PINS	P-00149
#4 INSIDE	#3 INSIDE	1	2 DRIVE PINS	P-00150
#5 INSIDE	#4 INSIDE	1	2 DRIVE PINS	P-00151
#6 INSIDE	#5 INSIDE	1	2 DRIVE PINS	P-00152
#7 INSIDE	#6 INSIDE	2	2 DRIVE PINS	P-00153
#8 INSIDE	#7 INSIDE	3	2 DRIVE PINS	P-00154
#9 INSIDE	#8 INSIDE	4	4 DRIVE PINS	P-00155
#10 INSIDE		5	4 DRIVE PINS	P-00156
#11 INSIDE		6	4 DRIVE PINS	P-00505

Complete Stick

STANDARD	HEAVY DUTY	PART #
USTS-004		USTS-004-BUTTON-KIT
USTS-006		USTS-006-BUTTON-KIT
USTS-008		USTS-008-BUTTON-KIT
USTS-010		USTS-010-BUTTON-KIT
USTS-012		USTS-012-BUTTON-KIT
USTS-016		USTS-016-BUTTON-KIT**
USTS-020	USTS-HD-016	USTS-020-BUTTON-KIT**
USTS-025	USTS-HD-020	USTS-025-BUTTON-KIT**
USTS-030	USTS-HD-025	USTS-030-BUTTON-KIT**
USTS-035	USTS-HD-030	USTS-035-BUTTON-KIT**
USTS-040	USTS-HD-035	USTS-040-BUTTON-KIT**
USTS-045	USTS-HD-040	USTS-045-BUTTON-KIT**
USTS-050	USTS-HD-045	USTS-050-BUTTON-KIT**
USTS-055	USTS-HD-050	USTS-055-BUTTON-KIT**

(Includes all necessary Springs, Buttons, Spring Caps, and Fasteners)

*NOTE: Drive Pins require a #15 drill bit. Roll Pins require a 1/8" drill bit. Only use flat head Drive Pins supplied by USI.

Drive Pins

(bulk kit of 20 drive pins)



P-00688

Tip-Lock Button & Spring Kit

(includes Roll Pin, 3/8"-16 Hex Head Removal Tool, Button, and Spring)







^{**} includes Tiplock Button & Spring

END CAPS, BOOTS, SPLINE END, AND BANDS





End Cap Assembly (includes fasteners)

STANDARD	HEAVY DUTY	# FASTENERS	PART#
USTS-004		2	P-00158
USTS-006		2	P-00159
USTS-008		2	P-00160
USTS-010		2	P-00161
USTS-012		2	P-00162
USTS-016		2	P-00159
USTS-020	USTS-HD-016	2	P-00160
USTS-025	USTS-HD-020	2	P-00161
USTS-030	USTS-HD-025	2	P-00162
USTS-035	USTS-HD-030	2	P-00163
USTS-040	USTS-HD-035	4	P-00164
USTS-045	USTS-HD-040	4	P-00165
USTS-050	USTS-HD-045	4	P-00166
USTS-055	USTS-HD-050	4	P-00503

Rubber Boot (includes fasteners)

FOR STICK	HEAVY DUTY	PART #
USTS-016		P-00224
USTS-020	USTS-HD-016	P-00225
USTS-025	USTS-HD-020	P-00226
USTS-030	USTS-HD-025	P-00227
USTS-035	USTS-HD-030	P-00228
USTS-040	USTS-HD-035	P-00229
USTS-045	USTS-HD-040	P-00230

*NOTE: End Cap and Rubber Boot fasteners require a #25 drill bit.

Spline End

ITEM	FITS	BEFORE 2019	CURRENT
USTS SPLINE END ASSEMBLY W/ FASTENERS AND THUMB SCREW	STANDARD & MEASURING STICKS (USTS-004 THRU USTS-055)	P-00045	P-00687
THUMB SCREW w/ CAPTIVEWASHER	ALL SPLINE ENDS	B-00)105





P-00687



Protective Silicone Band

STANDARD	HEAVY DUTY	TAKE-APART	SUBSTATION	PART #
USTS-016		USTS-TA-016	USTS-H02	B-01040
USTS-020	USTS-HD-016	USTS-TA-020	USTS-H03	B-01041
USTS-025	USTS-HD-020	USTS-TA-025		B-01042
USTS-030	USTS-HD-025	USTS-TA-030		B-01043
USTS-035	USTS-HD-030	USTS-TA-035		B-01044
USTS-040	USTS-HD-035	USTS-TA-040		B-01045
USTS-045	USTS-HD-040	USTS-TA-045		B-01046
USTS-050				B-01047



Shotgun Sticks Parts Guide USSG-004 THRU USSG-010





B-00302 5/16"-18 X 1-1/2" FULL THREAD STUD (INTERNAL ROD ONLY)



B-00551 10-24 X 1/4 FLAT HEAD **MACHINE SCREW**



C-00320 SHOTGUN HOOK



C-00321 RACK STOP





C-00456 INTERNAL ROD MACHINED P-00168 SHOTGUN HANDLE ASSEMBLY SLOT COVER CLEAR



C-00455 INTERNAL OPERATING ROD CONNECTOR



USSA-HGR PLASTISOL HANGER & CLAMP

OPERATING ROD ASSEMBLY

FOR STICK	PART #	
EXTERNAL ROD		
USSG-004-ER**	P-00169	
USSG-006-ER**	P-00170	
USSG-008-ER**	P-00171	
USSG-010-ER**	P-00172	
INTERNAL ROD		
USSG-004-IR**	P-00173	
USSG-006-IR**	P-00174	
USSG-008-IR**	P-00175	
USSG-010-IR**	P-00176	
INTERNAL ROD W/ BOTTOM BREAK HOOK		
USSG-004-IR**-BBH	P-00177	
USSG-006-IR**-BBH	P-00178	
USSG-008-IR**-BBH	P-00179	
USSG-010-IR**-BBH	P-00180	





Sales Representative Directory

United States

ALABAMA UTILITY-SPECIALISTS INC. 3908 CYPRESS DRIVE BIRMINGHAM, AL 35243 (205) 967-4602 FAX: (205) 967-4673 www.utility-specialists.com

ALASKA HEES ENTERPRISES #1 12TH STREET. SUITE #15 ASTORIA, OR 97103 (503) 325-8778 FAX: (503) 325-2467 www.heesenterprises.com

> ARIZONA **GORMAN COMPANY** 4819 S 35TH STREET PHOENIX. AZ 85040 (602) 470-0400 Fax (602) 470-1733 www.gorman-co.com

ARKANSAS SOUTHERN UTILITY SALES **AGENCY** PO BOX 816 PASS CHRISTIAN, MS 39571-0816 (228) 452-6235 FAX (888) 492-9322 www.susallc.com

CALIFORNIA -NORTH ISBERG & ASSOCIATES, INC. 4725 FIRST STREET #265 PLEASANTON, CA 94566 (925) 426-4718 FAX: (925) 426-0323 www.isberg-nott.com

CALIFORNIA - SOUTH M.A. HANSON & SON. INC. 721 Nevada St. Suite #205 Redlands, CA 92373 855 - MAHANSON Fax: 888-256-4318 www.mahanson.com

COLORADO VIKING UTILITY SALES, INC. 894 N. CASTLEWOOD CANYON RD 409 BEVERLY DRIVE REDLANDS. FRANKTOWN, CO 80116 (303) 660-6899 FAX: (303) 663-7366 www.viking-sales.com

CONNECTICUT LVA SALES 56 HARVESTER AVENUE BATAVIA. NY 14020 (585) 201-7040 FAX: (585) 219-5859 www.lvasales.com

DELAWARE 5903 COUNTRY WALK ROAD MIDLOTHIAN, VA 23112 (804) 608-8080 FAX: (804) 608-8088 www.utilityreps.com

DISTRICT OF COLUMBIA UTILITY SALES ASSOCIATES INC. 5903 COUNTRY WALK ROAD MIDLOTHIAN, VA 23112 (804) 608-8080 FAX: (804) 608-8088 www.utilityreps.com

FLORIDA UTILITY-SPECIALISTS INC. 3908 CYPRESS DRIVE BIRMINGHAM, AL 35243 (205) 967-4602 FAX: (205) 967-4673 www.utility-specialists.com

GEORGIA UTILITY-SPECIALISTS INC. 3908 CYPRESS DRIVE BIRMINGHAM, AL 35243 (205) 967-4602 FAX: (205) 967-4673 www.utility-specialists.com

HAWAII M.A. HANSON & SON, LLC CA 92373 (909) 593-7109 FAX: (909) 593-9311 www.mahanson.com

IDAHO HEES ENTERPRISES #1 12TH STREET, SUITE #15 ASTORIA, OR 97103 (503) 325-8778 FAX: (503) 325-2467 www.heesenterprises.com

ILLINOIS - NORTH UTILITY SALES ASSOCIATES INC. UTILITY SALES ASSOCIATES INC. 930 E OAK STREET LAKE IN THE HILLS, IL 60156 (800) 253-6248 FAX: (800) 459-8078 www.utilitysales.net

> ILLINOIS - SOUTH POWER EQUIPMENT SALES 1507 LAKE AVENUE KANSAS CITY, KS 66103 (913) 384-3848 FAX: (913) 384-5097 www.powerequipsales.com

INDIANA - LESS NORTHERN POWERLINK ELECTRICAL SALES 30555 CLEMENS ROAD WESTLAKE, OH 44145 (440) 899-0884 FAX: (440) 899-1185 www.yourpowerlink.com

United States

INDIANA - NORTHERN UTILITY SALES ASSOCIATES INC. 930 E OAK STREET LAKE IN THE HILLS, IL 60156 (800) 253-6248 FAX: (800) 459-8078 www.utilitysales.net

IOWA POWER EQUIPMENT SALES 1507 LAKE AVENUE KANSAS CITY, KS 66103 (913) 384-3848 FAX: (913) 384-5097 www.powerequipsales.com

KANSAS POWER EQUIPMENT SALES 1507 LAKE AVENUE KANSAS CITY, KS 66103 (913) 384-3848 FAX: (913) 384-5097 www.powerequipsales.com

KENTLICKY POWERLINK ELECTRICAL SALES 30555 CLEMENS ROAD WESTLAKE, OH 44145 (440) 899-0884 FAX: (440) 899-1185 www.yourpowerlink.com

LOUISIANA SOUTHERN UTILITY SALES **AGENCY** PO BOX 816 PASS CHRISTIAN, MS 39571-0816 (228) 452-6235 FAX (888) 492-9322 www.susallc.com

> MAINE I VA SALES **56 HARVESTER AVENUE** BATAVIA, NY 14020 (585) 201-7040 FAX: (585) 219-5859 www.lvasales.com

MARYLAND UTILITY SALES ASSOCIATES INC. 5903 COUNTRY WALK ROAD MIDLOTHIAN, VA 23112 (804) 608-8080 FAX: (804) 608-8088 www.utilityreps.com

> **MASSACHUSETTS** LVA SALES 56 HARVESTER AVENUE BATAVIA, NY 14020 (585) 201-7040 FAX: (585) 219-5859 www.lvasales.com

MICHIGAN - LESS U.P. POWERLINK ELECTRICAL SALES 30555 CLEMENS ROAD WESTLAKE, OH 44145 (440) 899-0884 FAX: (440) 899-1185 www.yourpowerlink.com

MICHIGAN - U.P. ONLY UTILITY SALES ASSOCIATES INC. 930 E OAK STREET LAKE IN THE HILLS, IL 60156 (800) 253-6248 FAX: (800) 459-8078 www.utilitysales.net

MINNESOTA UTILITY SALES ASSOCIATES INC. 930 E OAK STREET LAKE IN THE HILLS, IL 60156 (800) 253-6248 FAX: (800) 459-8078 www.utilitysales.net

MISSISSIPPI SOUTHERN UTILITY SALES **AGENCY** PO BOX 816 PASS CHRISTIAN, MS 39571-0816 (228) 452-6235 FAX (888) 492-9322 www.susallc.com

MISSOURI POWER EQUIPMENT SALES 1507 LAKE AVENUE KANSAS CITY, KS 66103 (913) 384-3848 FAX: (913) 384-5097 www.powerequipsales.com

MONTANA - EAST 930 E OAK STREET LAKE IN THE HILLS. IL 60156 (800) 253-6248 FAX: (800) 459-8078 www.utilitysales.net

MONTANA - WEST HEES ENTERPRISES #1 12TH STREET, SUITE #15 ASTORIA, OR 97103 (503) 325-8778 FAX: (503) 325-2467 www.heesenterprises.com

NFBRASKA POWER EQUIPMENT SALES 1507 LAKE AVENUE KANSAS CITY, KS 66103 (913) 384-3848 FAX: (913) 384-5097 www.powerequipsales.com

NEVADA - NORTH ISBERG-NOTT COMPANY 4725 FIRST STREET #265 PLEASANTON, CA 94566 (925) 426-4718 FAX: (925) 426-0323 www.isberg-nott.com

NEVADA -SOUTH GORMAN COMPANY 4819 S 35TH STREET PHOENIX, AZ 85040 (602) 470-0400 Fax (602) 470-1733 www.gorman-co.com

NEW HAMPSHIRE LVA SALES 56 HARVESTER AVENUE BATAVIA, NY 14020 (585) 201-7040 FAX: (585) 219-5859 www.lvasales.com

NEW JERSEY UTILITY SALES ASSOCIATES INC. 5903 COUNTRY WALK ROAD MIDLOTHIAN, VA 23112 (804) 608-8080 FAX: (804) 608-8088 www.utilityreps.com

NEW MEXICO VIKING UTILITY SALES, INC. UTILITY SALES ASSOCIATES INC. 894 N. CASTLEWOOD CANYON RD FRANKTOWN, CO 80116 (303) 660-6899 FAX: (303) 663-7366 www.viking-sales.com

> NEW YORK (minus NYC Metro) LVA SALES 56 HARVESTER AVENUE BATAVIA, NY 14020 (585) 201-7040 FAX: (585) 219-5859 www.lvasales.com

United States

NEW YORK (NYC Metro only) RN UTILITY SALES INC 25 Progress Street Edison, NJ 08820 (908)561-4028 FAX: (908)561-4833 rnutilitysales.com

NORTH CAROLINA POWERTECH, LLC 9004 YELLOW PINE COURT Waxhaw, NC 28173 Phone (704) 843-7271 FAX (704) 843-7283 www.powertechllc.com

NORTH DAKOTA
UTILITY SALES ASSOCIATES INC.
930 E OAK STREET
LAKE IN THE HILLS, IL 60156
(800) 253-6248
FAX: (800) 459-8078
www.utilitysales.net

OHIO
POWERLINK ELECTRICAL SALES
30555 CLEMENS ROAD
WESTLAKE, OH 44145
(440) 899-0884
FAX: (440) 899-1185
www.yourpowerlink.com

OKLAHOMA JONES POWER PRODUCTS PO BOX 220 WAYNE, OK 73095 (405) 826-1959 www.jonespowerproducts.com

OREGON
HEES ENTERPRISES
#1 12TH STREET, SUITE #15
ASTORIA, OR 97103
(503) 325-8778
FAX: (503) 325-2467
www.heesenterprises.com

PENNSYLVANIA
UTILITY SALES ASSOCIATES INC.
5903 COUNTRY WALK ROAD
MIDLOTHIAN, VA 23112
(804) 608-8080
FAX: (804) 608-8088
www.utilityreps.com

PUERTO RICO J.L. FLORES, INC. P.O. BOX 9719 CAGUAS, PR 00726 (787) 747-5906 FAX: (787) 747-4663 www.jiflorespr.com

RHODE ISLAND LVA SALES 56 HARVESTER AVENUE BATAVIA, NY 14020 (585) 201-7040 FAX: (585) 219-5859 www.lvasales.com

SOUTH CAROLINA POWERTECH, LLC 9004 YELLOW PINE COURT Waxhaw, NC 28173 Phone (704) 843-7271 FAX (704)843-7283 www.powertechilc.com

SOUTH DAKOTA
UTILITY SALES ASSOCIATES INC.
930 E OAK STREET
LAKE IN THE HILLS, IL 60156
(800) 253-6248
FAX: (800) 459-8078
www.utilitysales.net

TENNESSEE
POWER SERVICE AGENCY
2509 JOYA DRIVE
NASHVILLE, TN 37214
(615) 885-6362
FAX: (615) 885-1261
www.powerserviceagency.com

TEXAS - NORTHERN
JONES POWER PRODUCTS
911 WAGNER WAY
LANTANA, TX 76226
(817) 734-5994
www.jonespowerproducts.com

TEXAS - SOUTHERN
EV SMITH SALES COMPANY, INC.
16770 IMPERIAL VALLEY DR
SUITE #240
HOUSTON, TX 77060
(281)931-0403
FAX (281)931-0412
www.evsmithsales.com

UTAH
HEES ENTERPRISES
#1 12TH STREET, SUITE #15
ASTORIA, OR 97103
(503) 325-8778
FAX: (503) 325-2467
www.heesenterprises.com

VERMONT LVA SALES 56 HARVESTER AVENUE BATAVIA, NY 14020 (585) 201-7040 FAX: (585) 219-5859 www.lvasales.com

VIRGINIA
UTILITY SALES ASSOCIATES
INC. 5903 COUNTRY WALK ROAD
MIDLOTHIAN, VA 23112
(804) 608-8080
FAX: (804) 608-8088
www.utilityreps.com

WASHINGTON HEES ENTERPRISES #1 12TH STREET, SUITE #15 ASTORIA, OR 97103 (503) 325-8778 FAX: (503) 325-2467 www.heesenterprises.com

WEST VIRGINIA POWERTECH, LLC 9004 YELLOW PINE COURT Waxhaw, NC 28173 Phone (704) 843-7271 FAX (704)843-7283 www.powertechlic.com

WISCONSIN
UTILITY SALES ASSOCIATES INC.
930 E OAK STREET
LAKE IN THE HILLS, IL 60156
(800) 253-6248
FAX: (800) 459-8078
www.utilitysales.net

WYOMING – NORTHERN Call Factory Phone (828)323-8914 sales@utilitysolutionsinc.com

WYOMING -SOUTHERN VIKING UTILITY SALES, INC. 894 N. CASTLEWOOD CANYON ROAD FRANKTOWN, CO 80116 (303) 660-6899 FAX: (303) 663-7366 www.viking-sales.com

Canada

ALBERTA EECOL Electric 63 Sunpark Drive S.E. Calgary, AB T2X 3V4 Phone. 403-253-1952 Fax. 403-252-6441

LINESTAR UTILITY SUPPLY INC. 1 – 1381 Hastings Crescent SE Calgary, AB T2G 4C8 Phone. 403-243-1900 Toll free. 1-877-248-6657 Fax. 403-243-2063 www.linestar.ca

> BRITISH COLUMBIA EECOL Electric 19645-92 A Avenue Langley, BC V1M 3B3 604-455-6060 Fax. 604-881-1084 www.eecol.com

LINESTAR UTILITY SUPPLY INC. 17949 Roan Place Surrey, BC V3S 5K1 Phone (604)594-2701 www.linestar.ca

MANITOBA LINESTAR UTILITY SUPPLY INC. 1103 Keewatin Street Winnipeg MB R2X 2Z3 Phone 204-783-9771 www.linestar.ca NEW BRUNSWICK GRAYBAR CANADA 668 Prospect Street Fredericton, NB E3B 6G9 Phone (506)-458-8265 FAX (506)-452-9753 www.graybarcanada.com

NEWFOUNDLAND GRAYBAR CANADA 47 Pippy Place St. John's NL Phone 709-758-6460 FAX 709-758-6574 www.graybarcanada.com

NOVA SCOTIA GRAYBAR CANADA 260 Brownlow Avenue Dartmouth, NS 902-481-6102 www.graybarcanada.com

NUNAVUT Call Factory Phone (828)323-8914 sales@utilitysolutionsinc.com

ONTARIO PEFCO 1734 Finch Avenue Pickering, Ontario, L1V 1K4 Phone (905)427-9294 FAX (905)427-0540

LINESTAR UTILITY SUPPLY INC. 7015 Ordan Drive, Unit #2, Mississauga, Ontario, L5T1Y2 Phone (905)564-5344 www.linestar.ca JUBB UTILITY SUPPLY LTD 8- 1245 Maple Hill Court New Market, Ontario, L3Y 9E8 Phone 905-898-5822 www.jubbutility.com

PRINCE EDWARD ISLAND GRAYBAR CANADA 13 Walker Drive Charlottetown, PE Phone 902-566-1404 Fax 902-566-4065 www.graybarcanada.com

QUEBEC DISTRIBUTECK 1800 Marie-Victorin St-Bruno-de-Montarville Québec Canada J3V 6B9 Phone 1-800-830-4887 FAX (450) 441-3433 www.distributeck.com/en/

SASKATCHEWAN LINESTAR UTILITY SUPPLY INC. 1103 Keewatin Street Winnipeg MB R2X 2Z3 Phone 204-783-9771 www.linestar.ca

> YUKON Call Factory Phone (828)323-8914 sales@utilitysolutionsinc.com

NORTHWEST TERRITORIES Call Factory Phone (828)323-8914 sales@utilitysolutionsinc.com

Mexico

MAYECEN S.A. DE C.V.
ANGEL GARCIA ABURTO NO. 364
COL. BALDERRAMA, C.P. 83180
HERMOSILLO SONORA, MEXICO
001 52 - (662) 260-2080 EXT. 113
FAX: 52- (662) 260-2035
www.mayecen.com

Visit our website for the most current list of domestic and international representatives.

Standard Terms and Conditions

These terms and conditions govern the sale of products ("Product or Products) and provisions of services ("Services") by Utility Solutions Inc. (USI). These terms and conditions ("Agreement") take precedence over Buyer's supplemental or conflicting terms and conditions to which notice of objection is hereby given. Neither Seller's commencement of performance or delivery shall be deemed or construed as acceptance of Buyer's supplemental or conflicting terms and conditions. USI's failure to object to conflicting or additional terms will not change or add to the terms of this agreement. Buyer's acceptance of the Products and / or Services from Seller shall be deemed to constitute acceptance of the terms and conditions contained herein.

- Orders: All orders placed by Buyer are subject to acceptance by Seller. Orders may not be
 cancelled or rescheduled without the Seller's consent. All orders must identify the product,
 part number, quantity, unit price, freight forwarder, contact information, Bill and Ship To
 information as well as purchase order number, date and quotation reference if applicable. Seller
 may at its sole discretion allocate Product among its customers.
- Prices: The prices of the Products are those specified through price list or quotation. Pricing is subject to change in the event of an increase in Seller's cost, change in market conditions or any other causes beyond Seller's control. Price quotations shall automatically expire in thirty (30) days from date of issue, or as otherwise stated in the quotation.
- 3. Taxes: Unless otherwise agreed to in writing by Seller, all prices quoted are exclusive of transportation and insurance costs, duties, and all taxes including federal, state and local sales, excise and value added, goods and services taxes, and any other taxes. Buyer agrees to indemnify and hold Seller harmless for any liability for tax in connection with the sale, as well as the collection or withholding thereof, including penalties and interest thereon.
- 4. Payment: Payment may be made by check, money order, credit card, or wire transfer (all fees are borne by the buyer). Where Seller has extended credit to the Buyer, terms of payment shall be net thirty (30) days from date of invoice. On any past due invoice, Seller may impose interest at the rate of 1.5% per month. If Buyer fails to make each payment when it is due, Seller reserves the right to change or withdraw credit and hereby suspend or cancel performance under any and all purchase order agreements in which Seller has extended credit to the Buyer. In the event of default by Buyer, Seller shall be entitled to costs, fees, and expenses, including but not limited to recover of attorney fees, court costs and fees, and collection costs.
- 5. Delivery and Title: All deliveries shall be made "EXWORKS" place of shipment, unless otherwise agreed upon. Title and risk of loss pass to the Buyer upon delivery of the Product to the carrier. Seller's delivery dates are estimates only and Seller is not liable for delays in delivery or for failure to perform due to causes beyond the reasonable control of the Seller, nor shall carrier be deemed an agent of the Seller. A delayed delivery of any part of an order does not entitle Buyer to cancel other deliveries. Deliveries within four (4) weeks of scheduled date shall be considered firm and cannot be modified without acceptance from the Seller.
- 6. Acceptance / Returns: Shipments will be deemed to have been accepted by the Buyer upon delivery of the said shipments to the Buyer unless rejected upon receipt. Any discrepancy in shipment quantity must be reported within 7 days after delivery. Buyer may not return Products without a return for material authorization (RMA). RMA valid for 30 days from date issued. Any product returned by Buyer due to Buyer's error may be subject to a restocking change equivalent to 50% of the value of such Product as specified in Sellers's invoice to Buyer, and total returns shall not exceed 5% of Buyers annual sales.
- 7. Limited Warranty: Seller warrants to Buyer that Products purchased hereunder will conform to the manufacture's specifications for such products and is warranted from material defect for a period of one (1) year from the date of shipment. If Seller breaches this warranty, Buyer's remedy is limited to (at Seller's election) (1) refund of Buyer's purchase price for such production (without interest), (2) repair of such Products, or (3) replacement of such Products; provided that such Products must be returned to Seller, along with acceptable evidence of purchase No warranty will apply if the Product as been subjected to misuse, neglect, accident or modification.

Standard Terms and Conditions

SAVE AS EXPRESSLY PROVIDED IN THESE TERMS AND CONDITIONS, ALL IMPLIED WARRANTIES, TERMS AND CONDITIONS (WHETHER STATUTORY OR OTHERWISE) ARE EXCLUDED TO THE FULLEST EXTENT PERMITTED BY LAW.

- 8. Limitation of Liabilities: BUYER SHALL NOT BE ENTITLED TO, AND SELLER SHALL NOT BE LIABLE FOR, LOSS OF PROFITS OR REVENUE, PROMOTIONAL OR MANUFACTURING EXPENSES, OVERHEADS, BUSINESS INTERUPPTION COSTS, INJURY TO REPUTATION OR LOSS OF BUYERS, PUNITIVE DAMAGES, LOSS OF CONTRACTS OR ORDERS OR ANY INDIRECT, SPECIAL INCIDENTAL OR CONSEQUENTIAL DAMAGES OF ANY NATURE. BUYER'S RECOVERY FROM SELLER FOR ANY CLAIM SHALL NOT EXCEED THE PURCHASE PRICE PAID FOR THE AFFECTED PRODUCTS IRRESPECTIVE OF THE NATURE OF THE CLAIM WHETHER IN CONTRACT, TORT, WARRANTY OR OTHERWISE. BUYER WILL INDEMNIFY, DEFEND AND HOLD SELLER HARMLESS FROM ANY CLAIMS BASED ON (a) SELLERS COMPLIANCE WITH BUYER'S DESIGNS, SPECIFICATIONS, OR INSTRUCTIONS, (b) MODIFICATION OF ANYH PRODUCTS BY ANYONE OTHER THAN SELLER, OR (c) USE IN COMBINATION WITH OTHER PRODUCTS.
- 9. Export Control: Buyer certifies that it will be the recipient of the Products to be delivered by the Seller. Buyer acknowledges that the products are subject to the export/import control laws and regulations of various countries, including the Export Administration Laws of the United States. Products sold by the Seller cannot be transferred, sold or re-exported to any part on the Entity List or Restricted Persons List of the U.S. Department of Commerce Bureau of Industry and Security, any party designated by the U.S. Department of Treasury Department's Office of Foreign Assets Control, and any party debarred or sanctioned for proliferation of terrorism reasons by the U.S. State Department.
- 10. Use of Products: Buyer agrees that Seller and manufacturer of the Products are not liable, in whole or in part, for any claim. Buyer agrees to indemnify, defend and hold seller and manufacturer of Products harmless from and against any and all claims, damages, losses, costs, expenses, and liabilities arising out of or in connection with use or sale.
- 11. Force Majeure: Seller is not liable for failure to fulfill its obligations for any accepted order or for delays in delivery due to causes beyond Seller's reasonable control including, but not limited to, acts of God, natural or artificial disaster, riot, war, strike, delay by carrier, shortage of product, acts or omissions of other parties, acts or omissions of civil or military authority, Government priorities, changes in law, material shortages, fire, floods, epidemics, quarantine restrictions, acts of terrorism, delays is transportation or inability to obtain labor, materials or products through its regular sources, which shall be considered as an event of force majeure excusing Seller from performance and barring remedies for non-performance. In an event of force majeure condition, the Seller's time for performance shall be extended for a period equal to the time lost as a consequence of the force majeure condition with subjecting Seller to any liability or penalty. Seller may, at its option, cancel the remaining performance, without liability or penalty, by giving notice of such cancellation to the Buyer.
- 12. Technical Assistance or Advice: Any technical assistance or advice offered to the Buyer is provided only as an accommodation to the Buyer. Seller shall not be held liable for the content or Buyer's use of such technical assistance or advice nor shall any statement made by any of Seller's representatives in connection with the Products or Services constitute a representation or warranty, express or implied.
- 13. General: (a) The laws of the state of North Carolina will exclusively govern any dispute between Seller and Buyer, (b) Buyer may not assign this Agreement without the prior written consent of the Seller. This agreement is binding on successor and assigns, (c) Products, including intellectual property, are subject to any applicable rights of third parties, such as patents, copyrights and/or user licenses.

T&C 8-14-14 RevA



Phone: 828-323-8914 | Fax: 828-323-8410 101 33rd Street Drive S.E. - Hickory, NC 28602 www.utilitysolutionsinc.com